IPSSA THE SPA SERVICE

June 2023 Volume MMXXIII, Issue 6 The Independent Pool & Spa Service Association. Inc. exists for the mutual professional benefit and growth of its members and for the continued improvement of the pool and spa service industry.

COMMUNITY EDUCATION SUPPORT

IPSSA: Knowledge Through Community

Official Publication of the Independent Pool & Spa Service Association, Inc.

P.O. Box 254645 Sacramento, CA 95865 888-360-9505 www.ipssa.com

IPSSAN EDITOR

Michelle Harvey editor@ipssa.com

TECHNICAL EDITOR Adam Morley

DESIGN AND PRODUCTION PoolPro Magazine

Please contact editor@ipssa.com to obtain the deadline for submission of articles each month. Material submitted late will be considered for the following month.

Copyright ©2023 Independent Pool and Spa Service Association. All rights reserved under state, federal and international laws. No part of this publication may be reproduced by any mechanical, photographic or electronic process, nor may it be stored in a retrieval system, transmitted or otherwise copied (except members of the Independent Pool and Spa Service Association may copy all or part of this publication exclusively for personal use or use in the operation of that member's pool and spa service business other than a publication) without prior written permission from the publisher. For permission to make photocopies, contact the IPSSA Management Office at 888-360-9505, x2.

Editorial Content: The editorial contents of this publication are educational and informational in nature, and not intended as minimum standards, or legal or other professional advice. The Independent Pool and Spa Service Association has endeavored to include appropriate and accurate statements but disclaims any and all warranties and/or responsibility for the statements or their application. Users should confer with their professional advisers for specific input and assistance concerning their respective projects. Any expressions of opinion or perspective by authors of articles included in this publication are not necessarily those of the Independent Pool and Spa Service Association. Advertisements: The inclusion of commercial advertisements in this publication constitutes neither a recommendation nor an endorsement of the product or service advertised. Although IPSSA will not knowingly publish a false or misleading advertisement, no attempt has been made to verify the contents of advertisements included in this publication unless other than as set forth in writing by IPSSA.

A Return to Simplicity

The Benefits of Liquid Sodium Hypochlorite for Swimming Pools **By Terry Arko, HASA Pool**

OVERWHELMING PRODUCT CHOICES FOR POOL WATER TREATMENT

In today's world the consumer has become fraught with product choices. Everything from food, beverages, and clothing. The same has occurred for the treatment of swimming pool water. The primary task for a pool service professional is to ensure the water in the pool is clean and safe for the swimmers. Chlorine has been a long- standing way to sanitize swimming pools and keep them free from bacteria or algae growth. Going back in time before the glut of products and the advent of the product junkies, the treatment of pool water was mostly simple. Two primary forms of chlorine compound were widely used, liquid chlorinating compound sodium hypochlorite and calcium hypochlorite dry tablets in both commercial and residential pools. The water was balanced primarily with muriatic acid or soda ash as well. As swimming popularity increased, more pools were built, and more swimmers entered the water. Longer hours at the aquatic facility and more bodies in the backyard pool put a huge strain on the water quality. Products to address the surge began to fill the market. More chlorinating options were available including trichlor tablets. Feeder systems became more prevalent and sophisticated. Add to this the advent of devices such as ozone, UV, and advanced oxidation process AOP. Then, specialty chemicals to manage everything from algae to evaporation

the practice of adding extra amounts of liquid sodium hypochlorite in the late afternoon or evening was incorporated. In 1956 Monsanto began to produce and distribute a chlorine stabilizer known as cyanuric acid (CYA). At levels of 30 ppm CYA helped to slow the degradation of chlorine from UV sunlight. There was an incredible benefit from adding CYA to the pool water to make chlorine last longer. Soon solid tablets of stabilized chlorine known as isocyanurates began to make their way into residential swimming pools. The selling point was convenience for the pool owner. The tablets could be added to an inline feeder, or a floating container known as a floater. The main advantage of trichlor tablets was having the stabilizer that protects chlorine from the sun built right into the tablet. Instant convenience was the selling point. As this system of treating backyard pools grew in popularity liquid sodium hypochlorite was pushed out as the main source of pool sanitization. Liquid was now mainly used as a back-up or shock to trichlor tablets in pools.

THE PERCEIVED CONVENIENCE **OF DRY CHLORINE CAUSES** COMPLICATIONS.

While the two-in one convenience of trichlor tabs continued to grow there was something going on beneath the surface that pool pros and homeowners were beginning to observe. Early on there was a suspicion that higher levels of CYA could lock up the effectiveness of the chlorine. This was known as "chlorine lock." One thing that began to become certain on an anecdotal basis was that pools that used trichlor tabs with increasing amounts of CYA were becoming a struggle to maintain. It seemed more of a challenge to keep free available chlorine levels and many pools had algae problems toward the end of the season. Users of trichlor tabs began to become aware of some side effects from use that led to complications in water treatment. What began to be revealed was the amount of CYA being released from the continual dependence on trichlor tablets as the primary means of chlorination. Most of an 8 oz. trichlor tablet consist of CYA. Over 54% by weight is CYA with the other 46% being chlorine and binders. So, it was realized that a



lot of CYA comes from trichlor tabs. However, there was a large contingent of folks under the impression that more is better, while others were beginning to see the need to drain and dilute to keep CYA levels down. Regardless of the stance on the CYA debate one point was clear, trichlor tabs actually made the maintenance of pool water more complicated. Some other points regarding this were the fact that trichlor tabs were very acidic and lowered both pH and total alkalinity. Also, the CYA was recognized as an interference in determining proper carbonate alkalinity. At levels of 60ppm CYA or above there could be one third interference in the total alkalinity reading. More inconvenience to deal with in adjusting water balance. It is clear to see that the perceived convenience of trichlor tablets has led to a lot of complications for service pros.

LIQUID SODIUM HYPOCHLORITE AND SALTWATER GENERATORS Moving into the 1990's devices

correctly referred to as chlorine generators. Like any type of chlorine sanitized swimming pool, a chlorine generator system will still need to have a level of CYA to prevent rapid burn out of chlorine from UV sunlight. CYA levels in a salt pool are good at a level of 30 -50ppm. At times, a chlorine generator may need a back-up of manually added chlorine to keep the water quality good. This could be a result of heavy swimmer load, equipment failure or power outage. Liquid sodium hypochlorite is one of the best back-up sanitizers for chlorine generator systems. The main reason for this is due to the by-product that comes from the use of sodium hypochlorite. Let's look at the different types of chlorine and their by-products: • Calcium hypochlorite – by

- product left in water is calcium chloride
- Trichlor by product left in water is cyanuric acid CYA
- Liquid Sodium Hypochlorite – by product left in water is sodium

Inside this issue

- 6 Eradicating Cyanobacteria
- **10** Automatic Pool Covers
- **11** Minerals
- **24** New Products
- 25 Chapter Information
- **26** Associate Members

prevention. The maintenance of the backyard pool has evolved from simple to complicated and confusing.

HOW TABLET CONVENIENCE **REPLACED LIQUID PRACTICALITY** IN THE MARKET

While calcium hypochlorite and liquid sodium hypochlorite were enjoying mainstream popularity in backyard pools there was a problem. That problem was the fact that both forms of hypochlorite were un-stabilized. That meant that in the summer sun the free chlorine created by these un-stabilized compounds didn't last very long. In fact, all the chlorine from liquid sodium hypochlorite or calcium hypochlorite was destroyed in about four hours by the direct summer sunlight. Since this problem began to be recognized

began to become more popular. One that increased in a big way was saltwater generators. These were sold to many new pool owners under the auspice of being a "non-chemical" pool that relied only on salt to purify the water. Many of those new pool owners were not aware that the salt unit installed on their new pool was a small home version of a large-scale, liquid sodium hypochlorite factory. Liquid sodium hypochlorite is made at chemical plants by first using a process of electrolysis to split the sodium chloride molecule. Simple salt is divided into chlorine and sodium hydroxide then this is blended with water to form liquid sodium hypochlorite. The same process applies to saltwater generators in swimming pools. So, they really are more

chloride (salt)

The only by product left from using liquid sodium hypochlorite to back up a chlorine generator pool is sodium chloride better known as salt. Out of all the types of chlorine liquid sodium hypochlorite gives a chlorine generator pool what it needs to function properly. Liquid sodium hypochlorite is a great additive to a salt chlorine generator system because it can help to replace the salt that can be lost from backwashing or splash-out of water.

LIQUID SODIUM HYPOCHLORITE AND SECONDARY DEVICE SYSTEMS OZONE, UV AND AOP

There are secondary sanitizer devices which have gained in Continued on page 3



INTELLICENTER® POOL CONTROL SYSTEM

Ultimate pool management



starts here.

Pool life just got easier.

pentair.com/intellicenterhub

All indicated Pentair trademarks and logos are property of Pentair. Third-party registered and unregistered trademarks and logos are the property of their respective owners.

©2023 Pentair. All rights reserved. Pentair.com



The IPSSAN

Associate Management Team ROSE SMOOT IOM, CAE Executive Director

rose@ipssa.com Duties: Requests to and from BORD, associate member relations, governance information and requests for documents, IPSSA sick route oversight, Education Fund guidelines, reinvares information chapter

grievance information, chapter governance tools, IPSSA.com website updates

PENNY GAUMOND Resource Manager

888-360-9505 x2 info@ipssa.com Duties: Trade show materials requests, table top material requests, codes for water chemistry test, process orders from chapters for sick route coverage cards, IPSSA merchandise & book order fulfillment

MICHELLE HARVEY Project Associate and IPSSAN Editor

michelle@ipssa.com Duties: Associate member relations, IPSSAN content, IPSSAN advertisements, social media posts, website updates

Member Services & Finance Team

FRANK MCDONALD Finance Director frank@ipssa.com Duties: Oversees day-to-day membership transactions and accounting. Prepares IPSSA financial reports, chapter shares

ALISON THOMPSON Membership Assistant Phone: 888-360-9505 x1

and census report

Fax: 888-368-0432 memberservices@ipssa.com Duties: Membership applications, transfers, cancellations, change of address or contact information, auto-pay sign up or one-time payments, chapter rosters and chapter officer updates

ACCOUNTING 888-360-9505 x1

accounting@ipssa.com Duties: Invoicing members, process payments, processes (financial) tax data, Swim Fund, track members that are water chemistry certified

Insurance Billing

insurance@cramercpa.com Phone: 844-574-1134 Fax: 888-811-4502 PO Box 2934, Rocklin CA 95677



HELLO IPSSA NATION. I hope this finds you all doing well. It's HERE! Maybe not officially, but Summer is here, especially in my world

in southern Florida. Snowbirds have flown back up north. Memorial Day is in the rearview mirror. Kids are out of school and it was 93 degrees here today, which meant with humidity it felt more like 97 degrees. As you are all preparing for the summer ahead, I would like you to take a moment and check your pools to make sure they are as safe as they can be. If you find something you think could be a hazard, take the necessary action to advise your customer and make that pool as safe as you can. IPSSA has "water watcher" tags and water safety coloring books available to you for free. All you need to do is send a request to info@ipssa.com.

In late April we had our second quarter BORD meeting in Scottsdale, AZ. I would like to thank all of Region 8 members that came and spent their Saturday morning with us in the meeting. It was much appreciated. On a sad note, at the BORD meeting, I accepted the resignation of a Regional Director. I never like doing that, but I respect his decision and want to thank Ryan Ruminson of Region 1 for his service on the BORD this last year and wish him good luck in all his future endeavors.

I do have something I want to share with you that I find troubling. A few weeks ago, I got an email about a longtime member (20 year member) leaving IPSSA. The reason given was that his business was growing and IPSSA's insurance program did not work for his business anymore, so he found his general liability insurance elsewhere and cancelled his IPSSA membership. The part that troubles me is this did not have to happen. Your BORD has been preaching for a couple of years now that you do not need Arrow/HUB's insurance program to be a member of IPSSA. I understand that the one size policy does not meet all our members' needs, especially those of you with employees. The BORD has worked hard to try to accommodate all members of IPSSA. For example, those of you with employees can call Arrow/ HUB Insurance directly and set up a policy specifically to your company's needs and still get the IPSSA member discount. We also just announced that there are no National dues for employees. So, what I am trying to say is that those of you in Chapter leadership roles have options for your Chapter's members. If you have any questions or your members do, please get in contact with your Regional Director. If your Director doesn't have the answers, call or email me. I will help you in any way I can.

On a positive note, I am happy to report that the membership campaign is gaining momentum. We have added 42 members in the first five months of this year. Way to go IPSSA Nation! Keep up the great work and remember if you need any help, just ask. It is what we are here for.

Recently you also should have seen the press releases on our two new awards, IPSSA Chapter of the Year and IPSSA Pool Professional of Tomorrow. Go make yourself knowledgeable of the qualifications and prepare nominations towards the end of the year. Award information and nomination forms can be found at www.ipssa.com/ipssaawards. Winners will be recognized at the Weekend of Inspiration Conference in Long Beach, CA in February 2024. On a side note, I am the Chairperson for the Weekend of Inspiration Conference. My team has already started working on the event so that we can bring you something like no other IPSSA Leadership Conference has had in the past. We are changing it up this year so stay tuned for more details in the coming months.

That is all for this addition. Remember to be safe and wear your sunscreen. As always, thank you for your support.

Take care,

Todd Starner, IPSSA National BORD President

Liquid Sodium Hypochlorite Continued from front page

popularity recently. These are ozone, UV, and Advanced Oxidation Process AOP. All these systems are not approved by the EPA as primary sanitizers but are considered as secondary. Even though they are beneficial to oxidize and inactivate many pool water contaminants they are unable to leave a measurable residual in the water. That means that chlorine still needs to be the primary sanitizer in these pools with a residual between 1-4 ppm. CYA levels need to be controlled in these types of systems in order to get the desired residuals to ensure protection from bacteria in the pool. 30-50 ppm of CYA is the recommended level in these systems. At a CYA level of 60 ppm it would take 4.5 ppm of chlorine to inactivate bacteria. This is outside the required EPA rule. Since the main purpose of secondary

devices is to allow for complete disinfection with lower amounts of chlorine, the use of trichlor in these types of systems would not be a good fit. Again, liquid sodium hypochlorite is a preferred choice for these systems because it provides manageable levels of free chlorine without by products that will reduce the system effectiveness of UV, ozone or AOP.

THE BENEFITS OF A SIMPLE LIQUID SODIUM HYPOCHLORITE SYSTEM IN TODAY'S SWIMMING POOLS

Liquid sodium hypochlorite has been proven throughout the history of pool chlorination to be one of the most cost effective, easy, and safest ways to disinfect pool water. This is a good time to return to the simplicity of liquid for effective pool treatment. ■

BENEFITS OF LIQUID SODIUM HYPOCHLORITE

- Affordable
- Easy to use
- non-flammable and non-
- Leaves a measurable residual
 of free chlorine
- Does not contain calcium or cyanuric acid
- Beneficial as a back- up shock to chlorine generator systems
- When trichlor is used as a maintenance treatment liquid is a great shock to help keep CYA levels managed.
- Ideal for use with secondary sanitizing systems like ozone, UV and AOP

Does your software company make

We want to spotlight our members!

CALL FOR CONTENT

Have you had to use the PSSA's Tech-4-Tech Coverage (previously called sick route) benefit? We are looking for members to send us testimonials on how Tech-4-Tech Coverage helped them n their time of need. Please send your story to editor@ pssa.com.

IPSSA MEMBER PORTAL

Have you logged on and updated your IPSSA.com Member profile listing? Enhance your exposure by uploading your company logo, linking your business website and social media pages, as well as uploading some pictures of your work. If you need your log in credentials re-sent, please contact memberservices@ ipssa.com

you feel like you're alone on an island? Get unlimited support with LSU



All businesses on LOU cloud software get unlimited phone & email support.

> 100% cloud. No servers.
> Retail | Service | Mobile Apps | Inventory | Accounting
> Get up & running before spring season

Contact us for a free demonstration or scan the code for more information.

360-735-9510 x 1 evosus.com/lou







Crystal Cartridge & Water DE Filter

The Crystal Water Cartridge Filter is at the top of the list when considering swimming pool and spa filtration. For the clearest, most inviting water, choose the Crystal Water Cartridge or DE Filter.

Features:

- 2 ½" Internal piping (largest in the industry) minimizes restrictions and improves water flow
- · Comes with 2" reducer for plumbing versatility
- State-of-the-art internal design provides more efficient filtration
- Easy-out filter grid pack makes servicing easy
- Chemical resistant glass fiber reinforced polypropylene tank for exceptional strength and long life
- Commercial grade stainless steel pressure gauge
 Best in the Industry
- New heavy duty manual air relief valve
- New flexible & sturdy 3 segmented band clamp
- NEW with a 2 year bumper to

All new Heavy Duty Manual Air Relief Valve



By Rose Smoot, CAE, Executive Director

April 29, 2023 BORD Meeting Highlights

EDUCATION COMMITTEE

 Starner provided an update on Weekend of Inspiration. Focus is on leadership theme. February 2-4, 2024, Westin Long Beach, CA.

MEMBERSHIP PROGRAM COMMITTEE

1. Harris informed the BORD that the new awards and Terry Cowles were available online. Smoot prepared talking points for the BORD for discussion at regional meetings. Award names are as follows, Chapter of the Year, Pool Professional of the Year and Terry Cowles Lifetime Achievement awards. <u>www.ipssa.com/ipssaawards.html</u>

NEW BUSINESS

- MSC: (region 5 abstained): BORD approve \$1,000 matching grant to Region (5) five for the Jasper Ray Foundation.
- 2. Bylaws: Smoot has drafted the bylaw changes and will submit to EX COM, which serves as the administrative body of the BORD, for their review and discussion by the end of May. Final review by BORD in the fall. ■

IPSSA Code of Ethics

AS A MEMBER OF the Independent Pool and Spa Service Association, Inc., I will utilize my professional knowledge and skilled practical workmanship in providing quality customer service. To that end, it will be my responsibility to keep informed of developments in the pool and spa industry including new techniques and product applications.

My second obligation will be to the members of IPSSA by giving them any professional assistance they may need including sick route coverage. With respect to sick route coverage, I will treat sick route clientele with professionalism and respect and will not solicit the business of a sick route client while providing sick route coverage.

My final responsibility will be to my community and its citizens. I will strive to communicate the necessity for pool safety and other issues of importance to pool and spa owners.

In these ways, I will promote the ideals and objective of the Independent Pool and Spa Service Association, Inc.

bumper warranty



Now with the all new flexible & sturdy, 3 segmented band clamp

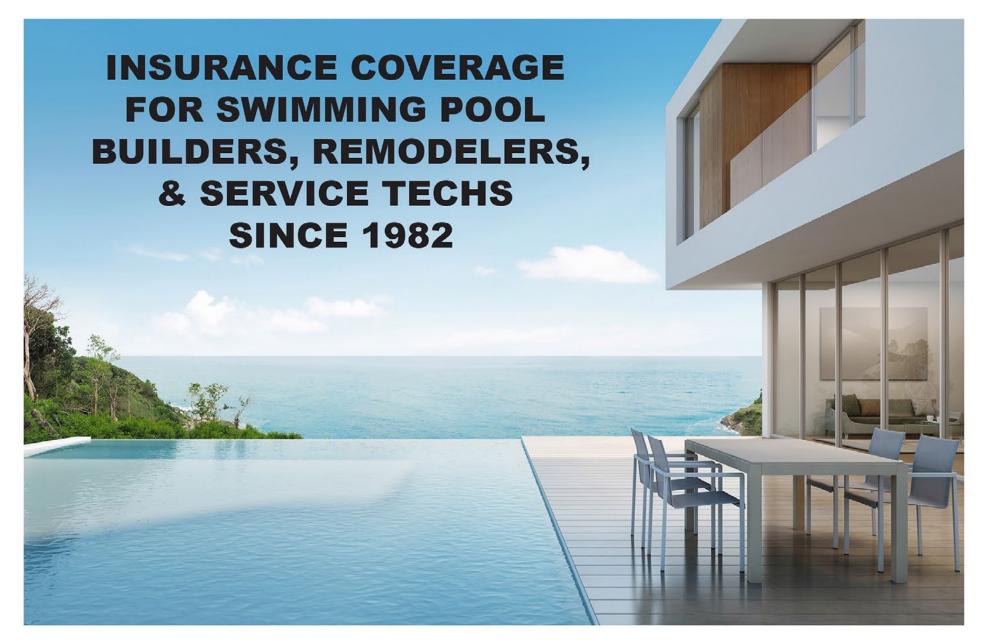


| IPSS/ | AN0523 |
|-------|--------|
|-------|--------|

©2023 Waterway Plastics

Letters to the Editor

LETTERS TO THE EDITOR MUST BE SIGNED in order to be published, and must be accompanied by an address, valid e-mail address, and a daytime phone number for verification purposes. (Your phone number will not be printed.) Unsigned letters will not be published unless a compelling reason for withholding your name is given. Letters to the editor containing erroneous or unverifiable information will be edited or rejected. No letter that makes personal attacks on someone's character will be published. The editorial staff reserves the right to edit for length or grammar or reject submitted material that does not meet these standards. Letters requiring a response will be held for publication until the response is received. Opinions expressed in published letters do not imply endorsement by IPSSA.



Builders • Remodelers • Plasterers

General liability limits to \$3M

- Popped pools
- •Excess limits to \$5M
- •Business contents
- Tools & equipment
- •Coverage available in 48 states
- Monthly payments
- •Group discounts available
- Most subcontractor classifications
- •A-rated carrier

Swimming Pool Service Techs

General liability limits to \$3M

- Popped pools
- •Bodily injury from chemicals
- •Property damage from chemicals
- •Optional faulty workmanship
- •Haz-mat clean up incl. auto spills
- •Communicable diseases
- Individual & group policies
- •A-rated carrier

Endorsed insurance provider to





Advocacy. Tailored Insurance Solutions. Peace of Mind.

(800) 833-3433 www.arrowinsuranceservice.com

Eradicating Cyanobacteria — The Life That Forms in Swimming Pools By Kevin Vlietstra, Haviland Pool & Spa

THE OTHER DAY I RECEIVED an email

from a homeowner, that was share worthy. "I was watching The Universe (2007) on television last night, not paying a great deal of attention as I was doing something else at the time, when I heard the narrator say something about life beginning on Earth as bacteria that grows in pools of water. My ears perked up and I heard him mention cyanobacteria, a blue green algae. I thought OMG that's what's growing in my swimming pool. My pool is full of creepy crawly things. Life is forming in my swimming pool!"

I was watching The Universe (2007) on television last night, not paying a great deal of attention as I was doing something else at the time, when I heard the narrator say something about life beginning on Earth as bacteria that grows in pools of water. My ears perked up and f heard him mention cyanobacteria, a blue green algae. I thought OMG that's what⁷s growing in my swimming pool. My pool is full of creepy crawly things. Life is forming in my swimming pool!"

This person's observation is correct, cyanobacteria, is often referred to as algae, specifically blue-green algae. Though their namesake are blue-green algae, they can also appear yellow, brown, purple, red or white. Cyanobacteria specifically are photosynthetic microscopic organisms that are technically bacteria. Regardless of how we speak about the matter, it is one that turns pools from clear and inviting to ugly and repelling. At the end of the day, we simply refer to cyanobacteria in pools as pool algae.

Algae is introduced into swimming pools from a variety of sources, but most

commonly algae's are brought into a pool from rain and wind. Due to this, almost every pool has some form of cyanobacteria growing in their pools as this bacterium is always present. Unfortunately, high nutrient concentrations, such as nitrogen and phosphate, can promote a population explosion of these organisms and result in algal blooms, especially during warm weather. When blooms happen, in addition to a visual impact to the water, pH can climb as algae consume carbon dioxide which helps keep pH down. Less thought about is that pool floors may become slippery, which can be hazardous underfoot.

AN OUNCE OF PREVENTION IS WORTH A POUND OF CURE

Expansive algae growth can be easily prevented in any pool. First, by adding a sanitizer daily one will be helping in neutralizing enough micro-organisms such as algae, to keep the algae count down so there is no visual impact. Frequent vacuuming or sweeping of surfaces are important to prevent accumulation of visible algae on surfaces. In addition to adding an oxidizer (typically chlorine) daily, routinely adding an oxidizer at a higher rate, comparatively to the daily rate, will help to reduce the algae count down. True that a non-chlorinating oxidizing-shock will not remove algae, but all the other contaminants can be squelched, so the primary oxidizer can keep water safe along with keeping algae counts down.

Chlorine is a versatile chemical; it prevents problems and solves problems. Eventually, there are repercussions of too much of good thing. Consider that chlorine is a bleaching compound, so there will naturally be some color degradation of surfaces if too much chlorine is added or repeatedly added. Other issues may compound with repeated high level usage such as elevated cyanuric acid levels when using stabilized chlorine compounds. Chlorine without stabilizers also have their hiccups, such as excessive total dissolved solids (TDS) when using sodium hypochlorite, or exorbitant calcium when using calcium hypochlorite.

Algaecides should always be considered as the last addition to pool water to keep algae at bay. Algaecides by themselves are unlikely to keep algae from visually creating ugly pool water, but when used as a preventative along with an oxidizer, they will help significantly reduce the amount



of oxidizer needed in order to keep water clear. Knowing all the algaecide options, for both routine maintenance and mass destruction of algae, is essential to be able to choose the right one when a particular situation emerges.

COMMONLY USED ALGAECIDES IN THE US MARKET

Quat: Quaternary ammonia compounds (typically alkyl dimethyl benzyl ammonium chloride) are organic based "cleaning" type algaecides. These algaecides have a surfactant (cleaning) quality to them that may cause them to foam, especially in the presence of aerated water. Regardless of the surface visual result of its addition, the algaecides are very effective as a killer on contact, specifically quats disrupts the cell membrane. Quat based algaecides do not have much staying power in water comparatively to other liquid algaecide products, especially in the presence of higher levels of chlorine.

Poly: The other nonmetal algaecide used in pool water are polyquats (typically polyethylene dichloride). Unlike quat algaecides these algaecides do not foam. Polyquat algaecide are effective at clarifying pool water. These algaecides work on a broad spectrum of different algae types. Since these algae preventers work by essentially encapsulating algaecide (part of the reason why they are good clarifiers) the potential working effects of this chemistry could be impeded by a pool with common debris floating around or settled down. These algaecides have good staying power in the water for a liquid product, typically a week or two, and are fairly chlorine tolerant.

METAL BASED ALGAECIDES

Copper: The most common metalbased algaecide utilizes copper. Copper products are both algaecides and algaestats. and are effective on all types of algae. Since they can also be considered fungicides and bactericides, they can be effective against bacterium such as "pink slime". Effectively chelated copper algaecides can last a longer time in water without causing issues, especially if the ideal water balance levels are maintained. Since copper especially poisons pool algae, its effectiveness is slow, but very effective. Copper has the potential to discolor bathers' hair and plaster surfaces with a blue-green color if it precipitates out of solution. These algaecides, in present day applications are one of the lower cost algaecides. When adding metals to pool water, the effluent waste should never be discharged into ponds, streams, or similar water.

Silver: At the time of this publication, silver is currently trading around \$22 an ounce. Though typically not that much is needed to be effective, silver algaecides are going to be among the higher priced algae treatments. This metallic algaecide and bactericide have a similar staying power and killing mechanism comparted to copper algaecides. Silver algaecides products are effective against black algae and "pink slime". Like copper algaecides, silver algaecides do not play well with salt chlorine generators.

ALGAE DESTROYING ADJUNCTS

NaBr: Not an algaecide by itself, sodium bromide is used like an algaecide. Sodium Continued on page 8

Take Advantage of IPSSA's Education Fund to Help Fund Your Continued Education!

Available to all self-employed pool and spa professionals



\$200 per class for individuals (up to \$400 per calendar year)

\$200 per student for instructors (up to \$4K per class - max two submittals per calendar year)

EDUCATION FUND

For the Education Fund Guidelines and Application go to <u>www.ipssa.com/ipssa-education-fund</u>

INDIVIDUAL AND CLASS SCHOLARSHIPS through the IPSSA Education Fund are available to all selfemployed pool and spa professionals.

Funding is provided to applicants who have completed qualified classes. In accordance with these guidelines, the following classes qualify (not exclusive):

- Industry Trade Show education offerings
- · Certified Pool Operator (CPO)
- Aquatics Facility Operator (AFO)
- · Contractor license schools
- · Manufacturer-sponsored courses
- · College-level courses in: Bookkeeping, accounting, computers, and chemistry
- · Trade-school courses in: Plumbing, electrical and mechanical

Based upon the determination of the Committee, other courses may qualify for funding. Individuals that received a discount on classes sponsored by IPSSA are not eligible for reimbursement. Applicants may apply two times a per calendar year, up to **\$200 per class instruction for individuals.** Maximum two submittals per calendar year. Class instructors may apply two times per calendar year, up to **\$200 per student with a maximum of \$4,000 per class.** Maximum two submittals per calendar year.

For the full guidelines and application go to <u>ipssa.com/ipssa-education-fund</u>. Applications are reviewed quarterly by IPSSA's Education Committee.

For questions about the program, please inquire at info@ipssa.com or call 888-360-9505 ext. 2.

GET PAID TOUPGRADE

SWAP OUT THEIRS. DROP IN OURS. GET PAID \$50.

Our program pays **YOU** to install a Hayward replacement for any competitor's pump, heater, filter and other select items.



SCAN THE QR CODE TO LEARN (AND MAKE) MORE.



www.Promotions.Hayward.com



Eradicating Cyanobacteria Continued from page 6

bromide introduces bromide ions to the water so they may be oxidized or changed into hypobromous acid, the killing agent of bromine. Hypobromous acid is an excellent destroyer of algae. However, this killing agent itself cannot be stabilized and is lost quickly in the water. In all, sodium bromide creates an oxidizer demand in the water which takes days or weeks to resolve. Minimal dosing is recommended and best used with minimal physical presence of algae, typically spot blue-green algae and mustard-yellow algae. On a side note, bromine (BCDMH or DCDMH) itself should considered for daily use if the pool if algae is a common condition present in the vessel.

(NH4)2SO4: Ammonium sulfate is another chemistry that is thought to be an algaecide but is not. Ammonium sulfate is an inorganic salt used as a fertilizer in other industries. In swimming pools, it is used as an accelerant for algae. After the chemical is applied to water, algae divides rapidly, as it divides it is more vulnerable to treatments. Since an operator adds chlorine at the same time, one rids the pool of the algae instead of creating more algae. Adjustments using this chemistry often requires pH adjustments before and after treatment. Several pounds of oxidizers are needed to treat even smaller bodies of water.

ITS SHOWTIME!

Determining which algaecides to rid pool of excessive algae comes down to what type of algae is present. Secondary reasons would also be based on personal preference, customer affordability, and availability. Knowing these reasons will help determine the appropriate treatment to rid the algae in pool water. As previously reviewed, there are some treatments that are better suited for particular algae.

Determining how much algae is there in the pool to treat is vital. Tip of the cap to the several who are reading this article will also be pool side that can determine the situation firsthand. However, there will be several others flying blind beyond a counter, solely leaning on the words of a likely embarrassed customer. Embarrassed, as in several consumers feel that it is something they did to cause the algae excess, so it is possible they would want to diminish the possible severity of the issue. For the customer who is present looking for an immediate solution, be sure to ask more than the typical "how does the water look?" question. Inquire further about the amount of algae, specifically challenge them to describe in detail how dark (or light) in color is the pools water is. Typically, the darker the colors, especially with green algae, the more extensive the algae outbreak is. If the pool has algae and the water is clear, determining how much of the pool has the algae, again which color is it, and its locations will be important in determining treatments.

In many cases, when clearing large amounts of algae, there are two actions that need to occur prior to adding an algaecide to destruct algae in water. First to address pH, if applicable. Usually when the water has been overrun with algae the pH needs a correction. Remember previously we mention that pH often will climb as algae accumulates. The pH correction is needed because the algaecide can function better in a more neutral pH environment (though ammonium sulfate is an exception). Additionally, pH will need an adjustment because the water will need to be "shocked" with a chlorinating product, the other action prior to algaecide introduction. It is essential to get a lot of hypochlorous acid (chlorines killing agent) out of a chlorines addition. One can even make the case to have the pH temporarily go slightly below 7.2 towards 7.0 to produce more hypochlorous acid. With all that said, best practice is that one should follow the label directions for use for any product.

Another precursor, prior to applying treatments to the water, is the mechanical removal of any presence of growth in the water is important. In a practical since if there is less to treat in the water, then

Determining which algaecides to rid **pool of excessive** algae comes down to what type of algae is present. Secondary reasons would also be based on personal preference, customer affordability, and availability. Knowing these reasons will help determine the appropriate treatment to rid the algae in pool water."

whatever is used to help remedy the pool will go further. For those who are working in the field, you will have to find out the correct order and balance to maximize your time. Weather if you are doing the heavy lifting or you are giving advice, best practice is to remove the matter out of the pool altogether. Ideally, using the pools vacuum system to wasting the water along with its buildups, or a standalone vacuuming system with fine mesh bag. Since time is essential to everyone, at very minimal a thorough brushing of all surfaces along low circulated placed (under the ladder, corners, etc) is helpful to have all the growth freely float around the water. In theory all the matter adrift should take on the treatment products in the water, to have a more successful kill rate.

THE FINISHING TOUCH

Any effort to successfully turn a pool from a haven of growth to an inviting oasis will involve circulation and filtration. Circulation will ensure that all the treatment products meet with the algae to help its demise. After any horrible battle, someone has to take the dead stuff out of the field, so we look to the filter to do so. Filters can easily get overwhelmed with dead particulate during the pools recovery, so rinsing or backwashing a filter may be necessary to speed the clearing process along. Some dead particulate can be very fine so using a supplement (clarifier, enzyme, etc) to help speed the water's clarity. These are not a necessity for success, but could help especially when a sand filter is used as the media isn't as able to catch as fine a particle size comparatively to cartridge or diatomaceous earth filters.





Pool & Electrical Products

PUTTING SERVICE FIRST WITH OUR MOST CONVENIENT LOCATIONS!

201 E. STEVENS AVE., SANTA ANA, CA 92707

Phone: 714-852-5619

Hours of Operations: Monday-Friday | 6:00 am - 4:00 pm

Ν





FOR A LISTING OF ALL BRANCH LOCATIONS VISIT WWW.POOLELECTRICAL.COM

ABOUT THE AUTHOR Kevin Vlietstra is the Technical Director and Regulatory Specialist with Haviland Pool and Spa Products. He has been working in the recreational water industry for more than 25 years. He can be reached via e-mail at kevinv@ havilandusa.com.

Things to do in June

- Plan your summer vacation
- Filter Maintenance
- Increase Filter Run Times
- Check Conditioner Levels

What might be heard at Mount Rushmore about Salt Water Pools...

I check the salt level and only use AQUASALT.

I keep the pH in the correct range. I clean the cell every 2 to 3 months of use.

> I add conditioner as needed, honestly.

®

www.aquasalt.com

George Washington **1** st President

3rd President

Thomas Jefferson Theodore Roosevelt Abraham Lincoln 26th President **16th President**

Installing Automatic Pool Covers On Fiberglass Pools By Mike Shadoan, Automatic Pool Covers LLC

AS FIBERGLASS POOLS CONTINUE TO GAIN market share in the pool industry, autocover installers are learning to adapt their construction methods to adjust to fiberglass pools' unique properties. Fiberglass pools became even more popular because of their installation speed as builders struggled to keep up with consumer demand for pools. So too did the demand for automatic pool covers -as they provide more flexibility for pool owners to open and close their pools on demand. However, fiberglass pools present some unique challenges to the installation of automatic pool covers. Pool professionals should be prepared for these challenges to avoid frustrating mistakes in the field.

SIZING CHALLENGE

As we all know, busy pool builders work around the clock to coordinate the timing of both the pool installation and the installation of the automatic pool cover. This time crunch may force builders to call in the order of an auto cover from their truck while traveling between jobs. They might ask for an auto cover for a 16 x 32 fiberglass pool without considering the fiberglass pool's actual dimensions.

It is essential to understand that when ordering an automatic pool cover, the installer needs to provide the inside dimensions of the pool to the auto cover manufacturer. In most cases, the inside dimensions of a fiberglass pool are narrower than the marketed 'size' of the pool. It's not uncommon for the inside, water dimension of the pool to be just 15ft wide for a fiberglass pool marketed as a 16ft wide pool. So if the pool professional orders the cover at 16ft wide, the cover will be too big. The width of an automatic pool cover is key for the cover to fit and function properly.

To avoid this mistake, pool professionals should either wait until the fiberglass pool is installed and take measurements or contact the fiberglass pool manufacturer and ask them for their inside pool measurements before ordering the automatic pool cover. Understanding that most auto covers are essentially custom products highlights the importance of providing precise measurements.

POOL WIDTH CHALLENGE

By nature, fiberglass pools want to flex and bow along the length of the pool because of the pressure on the walls from the backfill or the water. Builders will fill the pool with water while simultaneously backfilling the fiberglass pool to avoid having the backfill bow the walls in or the water pressure push the walls out. If this isn't done correctly, the pool won't remain a consistent width down the pool's length. Auto cover systems can accommodate for up to a 1-inch difference, but not much more. This variation in width along the pool's length is what makes installing the track for the auto cover challenging. Placing the track so that the automatic pool cover functions properly but is also aesthetically pleasing is important to a successful installation.

Installation Tip: Keep track components installed symmetrically down the length of the pool on both sides. Automatic pool cover manufacturers provide enough track for the entire pool, but installers need to cut the track on-site during the installation. To help ensure a better installation, even if there is a variation in the pool's width, it's important to install the track the same on both sides. Always lay the track around the perimeter before cutting, and be sure the lengths of the pieces are the same on both the right and left sides. For example, if your track length was 36' long, then you would want three 12' foot pieces on both sides, not just two 12' pieces and two 6' pieces on just the right side. By keeping both sides the same, this makes the pool look symmetrical for aesthetic reasons, especially if coping clips are being used.

Alerting the auto cover manufacturer to the fact that you are installing the cover on a fiberglass pool should prompt the auto cover manufacturer to ask additional



questions. This will ensure you get the correct sizing and components to ensure the cover fits and functions correctly so that the installation goes as fast and easy as possible.

ELEVATION CHALLENGE

By nature, an automatic pool cover requires that the cover be installed on a completely level plane. The track cannot be sloped, or the cover mechanism will not operate properly. This can be a challenge to those installers working with different deck treatments or tile additions that might raise the elevation of the top of the pool from the shallow end to the deep end of the pool. This applies to tiles on a builtin-spa in the shallow end as well as to the various deck treatments used around the perimeter of the pool. Pool builders need to consider the height of the stone, travertine, and mortar used around the pool perimeter. This added elevation must match the elevation in the deep end where the auto cover enters and exits the housing. Auto cover manufacturers provide risers to accommodate for the increased elevation, but there is a limit to the height accommodation. Matching the lid's height to the different coping and retainers is

crucial to ensure the successful operation of the automatic pool cover. Pool professionals need to plan this out in advance of the auto cover installation.


POLYBOX / AUTO COVER HOUSING CHALLENGE

Before completing the backfilling of the pool, the automatic pool cover kit is attached at the deep end. The process begins with a one-piece encapsulated coping with a wall cap that supports a slide-on polybox. The polybox is a premade housing that is screwed into the wall in a 'tongue-and-groove' style that is easily attached to the fiberglass pool wall. However, the attachment of the polybox to fiberglass doesn't come with a pre-designed solution. This requires a little 'McGyvering' to support the polybox by free-staking into the ground. The polybox must be level for the auto cover to function properly. This process needs to take place in the pre-pour stage of the auto cover installation.

LID CHALLENGE

As mentioned earlier, the lid on the top of the auto cover housing, or polybox, also needs to be level for the auto cover's proper functioning. The manufacturer usually **Continued on page 22**





to Earn More



CPOs choose Endless Pools® for a higher profit per-hour! With our deck-mount Fastlane® Pro current, you can upgrade existing pools with a 'lazy river' and countless options for all-ages fun and fitness.

2022 PRODUCTION SLOTS GOING FAST – ORDER TODAY fastlane@endlesspools.com • 888-992-7946

* Profit on unit sale + installation valued at over \$3,000



WWW.POOLROUTESALES.COM

Minerals — The EPA Delivery Systems By King Technology/FROG Products

HOW DO MINERALS WORK WITH CHLORINE?

There's a lot of confusion about mineral use in pools and hot tubs – including a lot of information that may not be quite right. It's time to clear the air while we all work to keep the water clean and clear.

Many people, including professionals, would love to use less chlorine, and maintain a clean pool or hot tub that's ready at all times. Chlorine use seems to be straightforward, but in practice chlorine is hard to manage. It's smelly and corrosive. It must be measured and applied using gloves and stored very carefully. Plus, people don't always monitor chlorine very closely.

A survey done by Metrix Labs1 showed that:

- 9 out of 10 pool owners report some level of anxiety with chlorine use
- 7 out of 10 reported a strong interest in reducing chlorine use

Industry standards are to maintain a 1.0 - 3.0 ppm free chlorine for pools and 2.0 - 4.0 ppm for hot tubs. Yet, many people have much higher levels of chlorine in their pools and hot tubs.

Higher levels of chlorine make water harsh, irritating to skin and hair, and damaging to swimsuits, surfaces, pool equipment and even patio furniture.

PH AND TOTAL ALKALINITY AFFECT CHLORINE

Chlorine's germ-killing power varies with pH level. When pH rises, chlorine's ability to kill germs decreases, however, maintaining ideal pH levels is essential but often challenging. Rain, wind, and sunlight can affect the pH level. Organic matter, which pool or hot tub users naturally introduce every time they enter the pool or hot tub also affect the pH balance. And if the Total Alkalinity is low, pH can fluctuate more easily.

OPTIONS

Fortunately, pool and hot tub owners and professionals have options. Minerals are one alternative, but not all minerals are the same. Minerals fall into two categories:

1. Non-sanitizing minerals 2. Sanitizing minerals

Non-Sanitizing Minerals/Use

Copper/Only as an algaecide Zinc/Helps reduce scaling Magnesium/A flocculant Calcium Carbonate/Absorbs acids and helps maintain pH level Sodium Carbonate/Soda ash raises pH level **Sanitizing Minerals/Use** Silver/Bactericide

NON-SANITIZING MINERALS

Many pool and hot tub products contain non-sanitizing minerals, but they aren't labeled as "nonsanitizing minerals," that's part of what causes confusion.

In addition, minerals classified as non-sanitizing are not allowed to make claims that they kill bacteria. For example, a product containing copper may be EPA registered, but only as an algaecide, not a bactericide.

Only sanitizing minerals kill bacteria. The Environmental Protection Agency, EPA, regulates the sale and use of antimicrobial products, including those used to sanitize swimming pools and hot tubs.

SANITIZING MINERALS

All types of silver kill bacteria including silver chlorine, silver nitrate, silver oxide, colloidal used in conjunction with silver.

Some may see this as a drawback, but silver and chlorine used together complement each other. Silver used in conjunction with chlorine kills bacteria two ways, with the benefit that the amount of chlorine needed to kill bacteria is reduced by half.

Silver Remains stable. killing bacteria Depleted by: Backwashing, drain/refill ✓ Splash-out Caught in filter Chlorine Level/effectiveness can swing quickly Affected by: Weather conditions Bather loads pH level Less chlorine means pool and

Less chlorine means pool and hot tub water is far less irritating to skin and eyes. Swimsuits don't fade and pool surfaces and equipment last longer.

SANITIZING MINERALS AND THE EPA

To sanitize means to make something sanitary by cleaning or disinfecting. Or, to reduce or eliminate pathogenic agents (such as bacteria) on the surfaces of something or in the water.

Under the Federal Insecticide, Fungicide, and Rodenticide Act (FIFRA), the EPA regulates pesticide products used to sanitize swimming pools and hot tubs.

A pesticide is any substance or mixture of substances intended to prevent, destroy, repel, or mitigate any pest. Bacteria is considered a pest.

To obtain EPA registration, a product must go through complex, rigorous processes that involve extensive testing, evaluat and reviews to ensure that the product is safe and effective for its intended use. This takes years to complete."

Wake up!

REAL PERKS COME FROM REPEAT BUSINESS, MAP PROTECTION AND EASY-TO-SELL PRODUCTS.

Carry our easy solutions for pools 2K to 40K gallons. You'll enjoy higher profit potential and happier customers.



Contact your distributor or visit frogproducts.com



silver, and silver ions.

Silver blocks bacteria cells respiratory system, destroys energy products, interacts with DNA and inhibits bacterial cell division, stopping replication. On a microscopic level, silver works by targeting microorganisms. It binds to and punches holes in bacteria's cell wall, blocks transport in and out of the cell and destroys the cell from the inside.

Silver easily dissolves in water and remains active before, during and after it attacks and destroys bacteria.

However, as effective as silver is as a bactericide, it cannot eliminate organics such as body oils, dirt and debris and is not a very effective algaecide. Therefore, a low level of primary sanitizer, like chlorine, which is also regulated by the EPA, must be To obtain EPA registration, a product must go through complex, rigorous processes that involve extensive testing, evaluation and reviews to ensure that the product is safe and effective for its intended use. This takes years to complete.

The EPA also has the authority to re-evaluate products and revoke their registration if new information suggests that the product may be unsafe or ineffective.

Continued on page 12

Minerals Continued from page 11

Only products that meet the EPA's strict standards are allowed to be sold and used as sanitizers in swimming pools and hot tubs.

EPA registered products must comply with stringent labeling requirements. All products must include an EPA Registration Number, an EPA Establishment Number, Active Ingredient Statement, Directions for Use and Storage and Disposal Statements.

In addition, based on the EPA signal word, additional information may be required such as First Aid and Precautionary Statements. (Signal words on pesticide product labels can be DANGER, WARNING or CAUTION.)

Only two product brands currently on the market contain EPA registered sanitizing minerals, FROG[®] and Nature 2[®]. Both must be used with an additional EPA registered sanitizer for full effectiveness.

IT'S ALL IN THE DELIVERY

Every sanitizer needs a delivery

system, and the delivery system can make all the difference. Minerals are delivered into pool/ hot tub water through active or passive devices.

This chart shows the differences between passive and active mineral delivery systems.

ACTIVE DELIVERY SYSTEMS

Ionizers, ozonators, and AOP are all active delivery systems.

For example, ionizers use electricity to release silver and copper ions - similar to a salt system that "makes" chlorine. Ionizers work continuously, pumping silver, copper and sometimes zinc into the pool.

Ionizers are considered





| Active - Ionizer | Passive |
|--|--|
| Electrical delivery system | Passive delivery system |
| Must be professionally installed | Dealer installed option or DIY |
| Makes silver and copper ions | Silver chloride and calcium carbonate |
| Enters at ion level | Dissolved silver |
| Continuous output | Controlled output |
| Potential over-saturation & staining | Over-saturation not an issue |
| Copper and silver, possible staining | Silver only, low output means no staining |
| Metal sequestrant may be needed | No metal sequestrant needed |
| Needs to be paired with independent chlorine or bromine | Combined with prefilled Chlorine Cartridge |
| May reduce chlorine use | Reduces chlorine use |
| Professional repairs if needed | Dealer repair or DIY if needed |
| Reliant upon electricity or sunlight | Dissolved in-line with water flow |

secondary disinfectants and must be used with an EPA registered disinfectant. They cannot maintain the water on its own. A power outage or unusually heavy use can disrupt and unbalance the delivery, causing water care problems and the need to supplement heavily with chlorine and/or a pool shock.

Additionally, the output of silver and copper is continuous and keeps building; it can reach oversaturation levels resulting in staining; water must be tested regularly. Green copper and/or black silver stains are difficult to remove. For those using ionizers, a metal sequestrant may be a good tool in a pool owner's water care arsenal to prevent staining.

PASSIVE DELIVERY SYSTEMS

Passive devices don't use electricity. They include a flowthrough cartridge, which can be a floater, a device in the filter well or an in-line device that contains minerals and substrates. They disperse a mineral level in the water that is not exceeded regardless of pump run time or dial setting. Therefore, staining rarely occurs.

The chart below shows how an active delivery system can result in a buildup of copper and/or silver that reaches saturation and staining versus a passive delivery system that maintains minerals at a steady level. Many passive systems combine silver and copper; some are copper only, some are silver only.

A passive delivery system ensures silver is dissolved into the water steadily but not oversaturated.

We've established that silver can be used to effectively sanitize swimming pools and hot tubs and extend chlorine use if the product is: 1. Registered with the EPA 2. Used in conjunction with a low level of chlorine

A COMPLETE SANITIZING SYSTEM

FROG products use a patented silver technology registered with the EPA as a primary sanitizer. Used with a low level of chlorine they effectively kill bacteria and sanitize a pool or hot tub two ways. EPA registration attests to their many years of testing and proven science. FROG minerals require only 0.5 ppm chlorine, which the chart (FROG Minerals Plus a Low Level of Chlorine Kill Bacteria) shows. This is an illustration of a study, for those who'd like to know more, go to frogscience.com.

FROG Minerals Plus a Low Level of Chlorine Kills Bacteria The petri diches below

demonstrate the disinfection apabilities of minerals with 0.5 ppm chlorine for killing fresh cultures of E. coli bacteria



No treatment Shows rapid bacteria growth



plus 0.5 ppm chlorine Shows no bacteria growth

As a pool professional, you want to be 100% certain the products you sell and/or use on your customers pools and hot tubs do what they say they'll do. Knowing the difference between non-sanitizing minerals and sanitizing minerals and how they work can make a big difference when it comes to sanitizing recreational water. If people want to use less chlorine, you can offer a sound alternative that keeps the water cleaner, clearer, softer and is easier to manage between calls.

WE UNDERSTOOD THE ASSIGNMENT SMALL FOOTPRINT, BIG FILTRATION Outperforming cartridge filters twice its size hydraulically and in cleanability.



*Like DE filters, Pipeline Filters passed the NSF turbidity test in one turnover All rights reserved. Copyright © AquaStar 2022 - U.S. Patent No. 10,792,596, 11,014,027 and Other Patents Pending Most products offer only sanitizing minerals, but it's up to the owner or service professional to provide the chlorine or delivery system that's required.

Saturation of Minerals in Water Creates Staining





Solar Pool Supply, Inc. is an industry leading supplier of premium solar pool heating products. We offer free solar design and layout services utilizing the latest satellite technology to offer a complete package shipped directly to the jobsite.

CONTACT@SOLARPOOLSUPPLY.COM

(619) 312-4822



5 Ways Your Website Can Attract More Reliable Workers By Pam Haskell, AQUA Magazine, article originally published by AQUA Magazine, February 2023

ATTRACTING RELIABLE AND hardworking employees can be difficult. There are a lot of great potential workers out there, and many of them are a perfect fit for your company, too — but they get snapped up fast.

Still, you can improve your chances of attracting high-quality professional, reliable workers for your pool or spa business. They're out there looking for you; they just don't know it yet. With these five tips, you can smooth and straighten their path to your door, and help you build a more reliable and efficient team of workers.

1. IMPROVE YOUR COMPANY CULTURE

These days, when it comes to attracting good workers, everything revolves around company culture.

Company culture includes many things, but you could define it as the personality of a business. Your company culture influences how people feel while they're at work, the values they hold, and where they see themselves in the company. Positive company cultures sets you apart from your competitors and demonstrates that you're a great place to work.

What are the benefits of company culture? That may be hard to define precisely, but 40% of job seekers say that's their top priority when searching for a new workplace. Think of what a change that is from generations gone by.

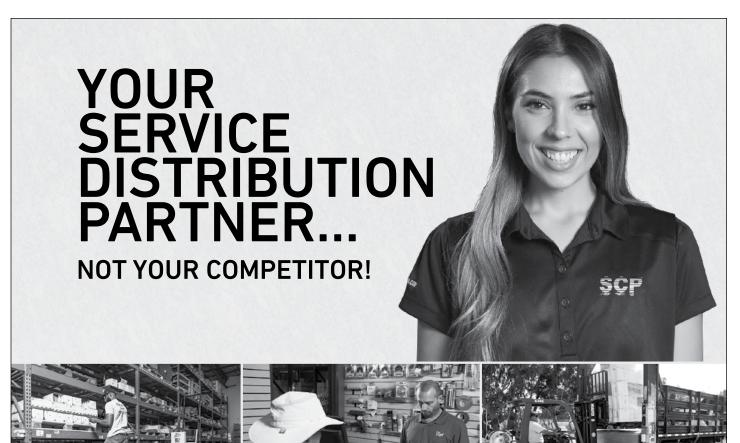
Not only is company culture something job seekers look for when applying for a job, but it's also essential for retaining your current employees. A company that focuses on its culture and mission has 42% higher retention levels than companies that don't.

Okay, so how do you make your culture positive for your workers and potential new hires?

Retail products:

- Aqua Group
- BioLab, Inc.
- Homestead Structures
- Pentair Aquatic Systems
- Poolside Tech
- Speck Pumps-Pool Products
- Tara Pool & Outdoor Products
- Z Poolform Concrete Countertop Solutions

You can improve your company culture by:



SUPERIOR

- Establishing your company's core values
- Setting company culture goals
- Getting your current team involved
- Reinforcing positive behavior
 Rewarding your employees for good work
- Offering benefits and perks
- Discover what motivates your employees
- Always being there to help your workers when they need it
- Organize team bonding events

These are all components of a strong and positive company culture, and they're what today's employees are looking for in a workplace.

But you have to market that well; how else will great employees know what a great company you have? That leads to tip No. 2.

> Similar to promoting your products or services to your potential customers, you must show off what makes your company special. You've got to demonstrate the benefits of working as part of your team. One good way to demonstrate this is by highlighting employee testimonials and uploading images of team days out to your social media profiles and your website.

2. HIGHLIGHT WHY YOU'RE THE RIGHT COMPANY TO WORK FOR

Similar to promoting your products or services to your potential customers, you must show off what makes your company special. You've got to demonstrate the benefits of working as part of your team.

One good way to demonstrate this is by highlighting employee testimonials and uploading images of team days out to your social media profiles and your website. It's where potential workers look first when evaluating your company, and the message has to be attractive. Also, when you're writing your job listing or updating your careers page, be sure to include a section that lists all the excellent benefits of working with your company.

WHY CHOOSE US?

VALUE-ADDED SERVICES:

- Consumer-Driven Marketing Programs & Branded Websites
- Easy & Convenient Online Ordering / Delivery Options
- Large & All-Inclusive Product Inventory
- Over 370 Conveniently Located Sales Centers Nationwide
- Single Source for Product Knowledge & Training

MOVING BUSINESS FORWARD

DOESN'T MEAN YOU HAVE TO GET THERE ALONE!

Bpt

This can include:

- Employee Discounts
- Healthcare
- Fun days out
- Flexible working schedule
- Free training
- Upskilling opportunities
- Promotion opportunities
- Sick days
- Holidays

That flexible schedule is a big winner nowadays. According to research, a substantial number of people will reject a job offer if they can't have a flexible schedule, and far more simply don't **Continued on page 16**

Clearly Better for Shock



Nothing out-performs liquid HASA **Sani-Clor®** for regular shock.

Beating out solids—liquid sanitization is trending for simplified pool care.



✓ Highest Purity

- Works Immediately
- No Added CYA or Calcium
- ✓ Safe, Clean and Clear Blue Pool Water

LEARN MORE



5 Ways Your Website Can Attract More Reliable Workers Continued from page 14

apply if they think there will be no flexibility.

So not only are benefits essential, they're also vital for the success of your recruitment. If you don't have what your candidate is looking for, they're going to go somewhere else.

3. MAKE YOUR WEBSITE "CAREERS PAGE" ACCESSIBLE AND EFFECTIVE

Your website is where potential employees go to find a path to your company, so it is vital for your recruitment success. Take a closer look at your careers page, from the perspective of someone who knows nothing about your company.

Content should be clear and understandable. Your careers page should have everything a potential employee needs to understand your company culture and what your company is like. It should list what's involved in the open position and the traits you're looking for in a candidate.

And it should be engaging and interesting. The feel of your careers page says as much as the facts it is relating. You want to be able to grab their attention and hook them in with visuals and well-written text that say that you care about how you are presenting your company.

It's not just form, though, as function is important, too. Write down all those benefits you've discovered about your company and feature some employee testimonials to show them that you're a great person to work for.

Above all, applying for the job should be simple and straightforward, no matter what method you use to handle applicants. Create an easy-to-use online form that your visitor can fill out on the spot. Make sure it isn't too complicated, as many people will give up filling in a form if it's too wordy or too long.

Everything should also be completely mobile-friendly. Most job seekers will apply for positions on their mobile phones. So, your careers page should be visible and interactive on mobile, and your application form should also work perfectly without any issues.

If your form doesn't work correctly, especially on mobile, your potential employees won't continue with the application. Instead of getting out their laptop to finish applying, they'll simply move on to the next accessible application.

4. CONTACTING YOU SHOULD BE EASY

People will always have questions about a job, so make sure it's easy to get in touch with you. You want your potential new hire to feel welcome, so always tell them who they're dealing with during the application process and where to contact you.

If somebody is having difficulty filling in the form, or maybe their application didn't go through, they must be able to contact you with ease. Otherwise, you might miss out on the perfect candidate.

5. SHOW THEM HOW YOU'RE THE EXPERT

The last tip for attracting more reliable workers is to demonstrate why you're an expert in the pool and spa industry.

People want to work with the best in the industry, so if they can see that you're an expert, they'll feel more comfortable working and learning under you.

You can demonstrate your expertise easily by showing off the best of your work over the years, whether in service, building or retail, and highlighting how you've helped your customers.

Adding work examples on your careers page and job listings is an excellent idea, too. It shows how extraordinary your work is and gives your potential new hires an idea of what kind of work they'll be doing.

Another great way to attract top talent to your website is by writing great content. By putting together pieces of helpful, exciting, and valuable long-form content, you'll be able to demonstrate

People want to work with the best in the industry, so if they can see that you're an expert, they'll feel more comfortable working and learning under you. You can demonstrate your expertise easily by showing off the best of your work over the years, whether in service, building or retail, and highlighting how you've helped your customers."

easily that you're an expert in the pool and spa industry.

I hope this helps improve your website in order to attract more reliable and hardworking employees. If you have any other tips, or want to ask any questions, then get in touch with our team — we'd love to help! Chili Pepper Design has years of experience helping people in the pool and spa industry improve themselves online. Our team will always be there for you if you want help reaching more of your potential employees. ■



IPSSA's Find a Pool Service Professional Search Function

DID YOU KNOW THAT POTENTIAL CUSTOMERS can search for a pool service directly from the IPSSA website? These results populate an IPSSA member near them. Log into your member portal to add your company logo, website link and social media links to enhance the search results for your company. If you need help logging into your member portal, send an email to memberservices@ipssa.com to reset your password.



IPSSA MEMBERS Retrieve the Arrow/HUB Insurance Claims Report, via IPSSA Member Portal under resources. If you can't find it there, check out the IPSSA Chapter toolbox, it will be waiting for you there.




Follow us! @IPSSA

All-In-One

GPS Tracking & Route Optimization
 Text Chat & CRM
 Scheduling
 Online, Mobile Billing & MORE!

SIGN UPskedit.comfor aImage: Skedit.comFREE DEMOin linkedin.com/skedit

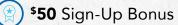




WITH THE RIGHT TOOLS YOU WON'T LEAVE **MONEY ON THE TABLE**

Fluidra's ServicePro rewards program is designed specifically for pool service companies and gives you access to the right tools, including marketing services, software, training and valuable consumer incentives everything you need to grow your business.


Sign up now and unlock over \$5,000 in value, including:



5% Off First \$5K

\$200 Off Your First 5 VS Pump Purchases













ph Poll Opt

Jandy JHI

edule Sep-Oct 2021















\$200 Off Your First 5 Automation Purchases

Plus Many More Exclusive Benefits

FLUIDRA

©2023 Zodiac Pool Systems LLC. All rights reserved. ZODIAC® is a registered trademark of Zodiac International, S.A.S.U., used under license. All other trademarks are the property of their respective owners. 29926.10_AD



IPSSA EVENTS







MEMBERS OF IPSSA'S REGION 9 (Texas South) recently had a successful and productive meeting on April 22, 2023

> **THE EAST BAY IPSSA CHAPTER** held their annual Table Top Trade Show on May 16, 2023 at the Pleasant Hill Community Center in Pleasant Hill, California. The

event went off without a hitch and gathered 35 vendors along with close to 100 local pool pros. The proceeds from the event's raffle will be donated to the Pleasant Hill YMCA Swim

Program.

IPSSA REGION 6 (CA Inland Empire) hosted their first of three water safety events to kick off Water Safety month!



THE INDEPENDENT POOL AND SPA SERVICE ASSOCIATION PRESENTS



*More information about event registration will be available in June. Please note there will be **no onsite registration**.









VACDADDV CDEAT

Upcoming IPSSA

| AVIACUADDY, GREAT | & Industry Events |
|--|---|
| PORTABLE POOL VAC ALONE, EVEN BETTER IN A BUNDLE! | POOL INDUSTRY EXPO (PIE SHOW) September 14-16, 2023 Hyatt Regency Monterey, CA |
| | IPSSA NATIONAL BORD MEETING November 10-11, 2023 Mandalay Bay Las Vegas |
| | PSP/DECK EXPO November 13-15, 2023 Las Vegas Convention Center Las Vegas |
| Thevacdaddy.com | WORLD AQUATIC HEALTH CONFERENCE November 13-15, 2023 Las Vegas Convention Center Las Vegas |
| GRAB YOURS NOW! | IPSSA'S WEEKEND OF INSPIRATION CONFERENCE February 2-4, 2024 The Westin Long Beach, CA |

IPSSA has expanded its rewards and recognition to include 3 BIG AWARD OPPORTUNITIES.

2023 nominations are now open!



NOW ACCEPTING NOMINATIONS FOR THE

2023 IPSSA AWARDS

CHAPTER OF THE YEAR AWARD POOL PROFESSIONAL OF TOMORROW AWARD TERRY COWLES LIFETIME ACHIEVEMENT AWARD

Award Nomination Deadline: 10/15/2023 Go to www.ipssa.com/ipssa-awards for Guidelines and Nomination Forms

Nominations are due by October 15, 2023. Go to ipssa.com/ipssa-awards for more information. County Leak Services



A division of The Pool Center Inc. Contractors License 736686

- Expert leak detection & repair
- Serving O.C. L.A. & adjacent areas
- •Gunite pools & spas only
- •Guaranteed to find the leak
- •Guaranteed pool crack repair

Referral commissions on prearranged jobs

714-632-0117 info@countyleakservices.com www.countyleakservices.com

CALLING ALL IPSSA REGULAR MEMBERS

IPSSA is Recruiting for Volunteers to Serve on the IPSSA BORD Committees

THE COMMITTEES MEET FOUR TIMES A YEAR through Virtual experience. With this format very little time is taken away from your business or family. You will be able to work with the IPSSA BORD to ensure your organization is doing all it can to help the members and the community it serves. The committees are as follows:

- Education Committee: Provides advice to the BORD on the strategic directions, development of the educational activities of IPSSA and public awareness to the community. Oversees the IPSSA Education Fund.
- Marketing and Outreach Committee: Designs and implements strategies for promoting IPSSA by continuously strengthening its brand and message Knowledge through Community
- Membership Committee Program: Promotes and facilitates the recruitment and continuity of IPSSA members

Please submit your email intent with your name, and committee you wish to serve. Those wishing to volunteer may select one-committee to serve. If interested, please submit your name right away. If you are not selected for the committee of choice, please know that committees change throughout the year and we will keep your name on file. If you are interested or would like more information about the committee purpose and how best you can serve, please feel free to contact me, Rose Smoot at 888- 360-9505 or rose@ ipssa.com. ■



Introducing LESLIES PR

Visit our new website dedicated to pool professionals – LesliesPro.com

| ĊĽ | |
|----|--|
| | |

SEE INVENTORY Check store inventory before visiting



SHOP ONLINE FOR PICKUP

Buy online and have your items ready for pickup, saving time



WHOLESALE PRICING

Access to your wholesale pricing & visibility to consumer retail prices



REORDER WITH EASE Easy reorder functionality for frequently purchased items



INTUITIVE INTERFACE Intuitive, simple online shopping interface



FIND PRODUCTS EASILY

Easy to find the products you need as a Pool Professional



Introducing Leslie's Pro Partner Program

A new program designed to grow your business. Enroll today to take advantage of these program benefits:



WHOLESALE PRICING

Qualify for trade pricing on the products you use every day.



Add new customers to your business with referrals from your local Leslie's stores.



MAJOR EQUIPMENT BENEFITS

Buy more, earn more! Earn rebates based on your annual spend.



Receive extended protection on all Jacuzzi equipment and other select products.



Access discounts and other member benefits from selected vendors.

- SPPA Insurance
- Skimmer Routing App

ADDITIONAL BENEFITS

- Open 7 days a week
- FREE water testing
- FREE in-store labor Convenient locations
- FREE pool cleaner inspection

Apply at LesliesPro.com or email Commercial@lesl.com to learn more.

ASSOCIATE MEMBER COMPANY NEWS



NC Brands Announces New Dealer Support Page

In this world full of information and noise, it can be daunting to know where to go to access things like training, product images, program files, and the most up to date literature options available. For this reason, the team at NC Brands has put together a new dealer tools page that organizes this information for you all in one easy to find location. This new resource is available at ncbrands.com/ dealertools and we welcome you to check it out today!

TRAINING/EDUCATION RESOURCES

While you may have heard that NC Brands offers FREE educational modules for Pool Professionals, these items can now be accessed right from the dealer tools page by selecting "Pro Online Training." This will link you out to log into your own custom training dashboard where you can access the modules anytime, print or share earned certificates of achievement, or even click the top right of the page to request your own custom live training session with an NC water chemistry expert. We recommend completing the modules before scheduling the live training session with our team. These modules are a great resource for new hires, or anyone who wants to brush up on training for the upcoming season.

NC BRANDS FIELD COVERAGE

Not sure who your local NC Brands rep is, or how to get in touch with them? The dealer portal is here to help! Just click on "Find your NCB Rep" and it will take you to a map of the US containing NC Brands rep contact information. Our team of internal reps also has additional external support in select areas of the country. Please check out the map to ensure you have the most updated coverage information for your area.

LITERATURE, FILES & VIDEO CONTENT

Easily access our literature (product catalog, resource guide, spa care booklet) right from the portal as well. These links

are continuously updated to contain the latest available information, so you can access them at any time. The portal also gives dealers the ability to download product image files as required for use on websites or in marketing. The video box highlights focus products and also links to our custom NC Brands YouTube page. Another resource on the portal is a link to access our product SDS files as required.

PROGRAMS

The portal also gives dealers access to NC Brands programs. Current programs include our distribution customer only dealer rebate program, as well as our phosphate test kit program for qualifying dealers (see website for complete program details). Dealers can upload their proof of purchase to qualify for the annual rebate program right from this area of the portal, making it easier than ever to be rewarded for purchases of NC Brands products! Learn more at <u>ncbrands.com</u>.

Waterway TEC

Waterway's Golden Anniversary - A True Milestone of Innovation and Excellence!

Waterway is celebrating its 50th year anniversary in the pool & spa industry and shows no sign of stopping anytime soon.

This family owned, fully integrated USA facility continues to bring together design, engineering, tooling, production, quality control and service, delivering an extensive range of innovative products, from NSF approved white goods to pumps, filters, pool & spa control systems and much more. We also care about our employees, taking the necessary precautions for the safety of our staff.

In addition, we recognize and support our team who handle the day-to-day operations at the highest levels, multi-tasking when needed and filling in for others if necessary. We seek out the greatest talent but appreciate the ability to mentor and train people willing to learn.

To this end, we resolve to be dedicated and continue to work hard to bring profitability back to our clients

Since 1973, Waterway has provided excellence, integrity and confidence to the pool, spa and whirlpool bath industry...all under one roof, at our 460,000 square foot facility in Oxnard, California. Our secret is simple...Waterway recognizes the issues our clients face, seeking out more efficient ways of producing pool and spa products. And we back that up with superb production. Our recent purchase of several custom injection molding machines, new molds and updated automation, allow us to focus solely on getting the best products quickly to the people in the field.

Our enduring success is based on an unwavering dedication to these important principles:

- Listening to our customers
- Bringing the very best in quality and innovation to market
- Providing the industry's most responsive and caring customer service

For over 50 years Waterway has continued our steadfast commitment to our exceptional standards and to you, our valued customers. Please share with us in this true milestone of innovation and excellence!



The EPA Helps Protect Residential Swimming Pools and Hot Tubs

The real advantage for retailers is not necessarily whether they sell online and have a brick and mortar store, sell exclusively online or just have a physical store. It's what they know about the products they sell.

Recent news reveals that some chlorine tablets sold online aren't registered with the US Environmental Protection Agency (EPA).

Without an EPA-approved label, no one can be confident that the product purchased will keep pool and hot tub water free of harmful contaminants and may not be safe for use. Pool and hot tub professionals and retailers must be 100% confident of the products they sell.

The EPA ensures that people have access to accurate information about personal health and environmental risks for certain classes of chemicals.

Notably, the Federal Insecticide, Fungicide and Rodenticide Act, <u>FIFRA</u>, requires pool and hot tub chemicals that kill or control algae and bacteria in the water that are sold or distributed in the United States – including imported pesticides2 - to be registered with the EPA. That includes chlorine tablets, chlorine pool shock, **Continued on page 22**



ultimate pool tools

*

Designed and engineered for real pool care professionals.



Ozone acts as a primary oxidizer, not as a disinfectant or biocide. Disinfection is achieved by maintaining a free available chlorine or bromine residual. Because Ozone is a more powerful oxidizing reagent than chlorine, Ozone reacts with organic or nitrogen containing compounds faster. Ozone does not combine with other compounds; instead, it causes the organic and nitrogen compounds to break apart. The smaller molecules are more water soluble, and some can even gas-off. Amine compounds are altered so that they no longer combine with chlorine. Ozone stops the buildup of chlorinated organic and amine compounds and does not form combines.

To summarize, chlorine's biocidal and residual properties are excellent, and in pool and spa water, chlorine is the primary biocide and the free available residual. Ozone is the primary oxidizer. Ozone increases chlorine's effectiveness as a biocide and residual.

Without Ozone, the homeowner uses much more chlorine to keep a free available residual and requires "superchlorination" or "shocking" compounds and other specialty chemicals to treat problems caused by pool axidation by chlorine.

UltraPure WATER QUALITY INC. UV OZONE GENERATORS

Toll Free: 877.281.7603 www.waterquality.net



Meet the HyperPole product line.

Ultimate Pool Tools' Carbon Fiber HyperPole line features poles that extend to 13 feet, 15 feet and 17 feet.

> 3 X13/HYPERPOLE Extended length of 153" (13 ft.) and a collapsed length of 60"

3 X15 / HYPERPOLE Extended length of 180" (15 ft.) and a collapsed length of

3X17 / HYPERPOLE 3X17/HYPERPOLE Extended length of 206.5" (17 ft.) and a collapsed length of 82.25"

Learn more at UltimatePoolTools.com

liquid chlorine, and algaecide.

To obtain EPA registration, a product must complete complex, rigorous processes that involve extensive testing, evaluation, and reviews to ensure that the product is safe and effective for its intended use. This takes years to complete.

EPA registered products must comply with stringent labeling requirements. All products must include an EPA Registration Number, an EPA Establishment Number, Active Ingredient Statement, Directions for Use and Storage and Disposal Statements.

Only two product brands currently on the market contain EPA registered sanitizing minerals for swimming pool and hot tubs, FROG® and Nature 2®.

Only products that meet the EPA's strict standards are allowed to be sold and used as sanitizers in swimming pools and hot tubs.

While online shopping has become a way of life, it has allowed many products to enter the market with false claims of water sanitization stating EPA registration when they are not EPA registered.

To know if a product is EPA registered, look at the product label. It will include the EPA Registration Number. It will always begin with "EPA Reg. No." followed by a number that represents the company that owns the registration then a dash and another number representing the ingredients in that product. For example, "EPA Reg. No. 53735-11"

This tells you that the product is registered with the EPA and has passed all EPA requirements.

The label will also have an EPA

Establishment Number that shows where the product was produced. For example, EPA Est. No. 071209-AZ-001.

Anyone may look up the EPA Registration Number to verify it; one resource is NPIRS.

Every pool and hot tub requires a method to sanitize the water, and owners have many options to accomplish this. If using packaged sanitizers, always make sure they are registered with the EPA.

Pool and hot tub owners look to their pool and hot tub dealers for expert advice. Knowing and understanding EPA registration is a big help to consumers and builds confidence and loyalty.

One brand, FROG, has many EPA registered sanitizing options for pools and hot tubs.

For more information, contact lynn. nord@kingtechnology.com.

STEP

We are proud supporters and partners of Step Into Swim!

POOL COVERS

Automatic **Pool Covers Continued from page 10**

provides a flush, pre-painted walk-on lid to make the installation fast and easy. However, there are also many lid-tray options available that can be filled with concrete to accommodate popular stone, paver, and stamped concrete options. It is important to remember that there must be an area for the cover and lead-edge to exit the housing area.

OUTSOURCING AUTO COVER INSTALLATION

Fortunately, many pool professionals throughout the US and Canada now exclusively install and maintain automatic pool covers. This makes it easier for pool professionals to subcontract this portion of the job, allowing them to easily offer automatic pool covers and still profit from selling them without having to train or having personnel or staff on hand to install and maintain these covers.

As the demand for fiberglass pools and automatic pool covers continues to soar, pool professionals need to take the time to strategize their approach and be prepared to maximize their profits on these products while avoiding frustrating mistakes in the field.

ABOUT THE AUTHOR

Mike Shadoan has over 25 years of experience working as a service tech in the field, then worked his way into the position of VP of Sales for Automatic Pool Covers in Westfield, Indiana. Mike has been an integral part of the company's rapid growth due to the innovative automatic pool cover products it offers installers, including the APC 365, a vinyl liner pool cover system, and a tool-less torque limit controller for auto covers. He can be reached at mshadoan@apc-mfg.com.

SAFETY AND QUALITY YOU CAN DEPEND ON.

A automatic safety cover is the best solution.

- • **Protection:** Keep your pool-and your family-secure
- Convenience: Easy to operate. Easy to own.
- Savings: Spend less money-and use less time.
- Design: Build the right cover for your pool.

Parts availability for all cover brands.

🌐 www.getmizu.com 🛛 info@getmizu.com 🐧 (385) 213-1526

Take **PRIDE**





1. Membership in IPSSA means you have to participate in the IPSSA Insurance Program through Arrow/ HUB Insurance Service.

FACT: Membership in IPSSA requires you to have general liability insurance with a minimum of \$1Mil limit. Proof of insurance must be provided upon acceptance of membership.

2. As a new member of IPSSA you must pass the IPSSA Water Chemistry Exam immediately.

FACT: A new member has up to one year to pass the IPSSA Water Chemistry Exam or may provide a certificate of training from one of the following courses: IPSSA Water Chemistry Exam,Professional Pool & Spa Operator (PPSO), Pool Chemistry Certified Residential (PCCR), Certified PoolOperator (CPO), LA County Health Department License, Florida Registered/Certified Pool and SpaExam. Each Chapter can accept alternate certification or still require IPSSA Water Chemistry to be passed. All proof of alternate certification must be sent to IPSSA National by the Chapter President, not the Member.

3. As a prospective member you must attend three meetings before acceptance of membership.

FACT: That is not IPSSA National Policy, chapters do have the authority to adopt meeting requirements for their prospective members.

4. Chapters must learn how to file insurance claims.

FACT: Chapters are not required to file an insurance claim. Individual members should be responsible for filing and contacting their insurance broker.

5. IPSSA National and Chapter dues include insurance fees. FACT: Your membership dues

(formerly known as fees) do not include insurance or any service fees.

6. Members pay a reinstatement fee. FACT: IPSSA National does not charge a reinstatement fee. The only time member is charged a fee by IPSSA National is for returned checks.

7. IPSSA National collects fines for chapters on individual members. FACT: Chapters and regions are

responsible for collecting fines to individual members.

8. Chapters can buy gift cards or hand out cash to chapter members from dues, chapter support and/or manufacturer rebate programs.

FACT: Chapters may not expend any Chapter funds for general gifts for chapter members(including their families, employees, and designates); distribution of excess revenues of the Chapter;payment of business expenses of Chapter members (including most insurance) unless approved in advance and in writing by the IPSSA Board of Regional Directors.

9. IPSSA doesn't contact or call me when I haven't paid my dues.

FACT: Multiple emails are sent out during the month noted "IPSSA Membership Past Due – FirstNotice/ Second Notice." If we don't receive payment by the end of the month a cancellation notice is sent out to the member and we alert Arrow Insurance if you are enrolled.

10. IPSSA won't let me rejoin after I've been cancelled for membership.

FACT: IPSSA is more than willing to have members rejoin that accidentally dropped. All we ask is for the members to pay their past membership dues so there is no lapse in membership. ■

PENTAIR Rebate Program — Take Advantage

PENTAIR AQUATIC SYSTEMS appreciates the support of IPSSA membership. Pentair is pleased to continue offering IPSSA a rebate incentive based on individual product purchases of each member.

Pentair will reimburse IPSSA National one dollar (\$1.00) for each whole good that a member purchases throughout the year. The list of qualifying whole goods is the same that are listed in Pentair's PIP program, but basically pumps, filters, heaters, heatpumps, cleaners, automation systems, sanitizers and colored lights are included.

For IPSSA to receive payment each member must register individually on the Pentair IPSSA Incentive Program Registration Form <u>click here</u> and also available on the IPSSA member portal site under <u>Member Only Exclusive Offers</u>. This will allow Pentair to monitor and collect electronically from participating distributors

purchase details, or direct from the member purchases for the rebate accumulation. If a member does not register, their purchases will not qualify and cannot be added later.

The Pentair Incentive Program reflect purchases made between the dates of October 1st through September 30th during each rebate year.

This program does not affect any member purchases that may also currently be individually enrolled in the PIP program. If dealers have any questions regarding the program, please have them dial 800-693-0171 or send an email to rewards@ pentair.com.

The funds generated will be used for IPSSA's continuing education and research programs. ■



Since 1984 — Employee Owned Specialists in Swimming Pool Safety Products

The employee owners at **Pool Covers, Inc.** are committed to great customer service for you and your clients!

Know that when you refer your clients to us they do not need to shop anywhere else. Pool Covers, Inc. employee owners will not only provide **superior customer service** but will provide you with the most innovative products to make your clients pool safe. We offer child safety fencing as well as safety swimming pool covers. Our style of "one stop shopping" makes it faster and more convenient for you and your clients.



Remember, for every client you refer that purchases a safety product from Pool Covers Inc., you will receive a referral check. We here at Pool Covers, Inc. appreciate you and your business!

Pool Covers Inc. providing quality safety products and service in Northern California for over 30 years.

Call us at 800-662-7665 with your referrals!

Save Lives, Save Water, Save Heat, Save Money!

New Products



CCEI USA's offers Brio[®] LED light for pools

The CCEI USA's Brio[®] LED 3" niche-less pool light is ideal for enhancing any outdoor living space by improving the lighting within the swimming pool. Designed to replace traditional incandescent bulbs in a 1.5" return fitting, the Brio[®] LED 3" light is available with

50ft, 100ft and 150ft cable lengths with quick disconnect features, for ease of repair and replacement. With fittings for vinyl liner, fiberglass and concrete pools for easy installation and a wide beam angle of 160 degrees, this pool light brings outdoor living spaces to life. The Brio can provide up to 24 W and 2400 lumens of output and uses low voltage (12V AC power). The Brio is available in white (~6500°K) or with multicolored LEDs, with white, light gray, dark gray and stainless-steel colored faceplates to blend into any pool interior. Additionally available with a Bluetooth controller. ULC and UL listed & CCEI's warranty. Learn more at www.ccei-pool.com/us/.



Stubborn plaster scaling issues resolved with Stain Drop No.2

Scale removal is one of the more difficult matters to resolve in pool care.

Ultimately the best solution is to drain the pool and acid wash the surface, wasting both water and the life expectancy of the surface. New and Improved Stain Drop No.2 is a specialty acid-based treatment designed to eradicate scale from surfaces. Treatments often are quick but can take up to ten days. Stain Drop No.2 is definitely a better alternative to the time needed to prepare the pool for a whole lot of brushing by hand. Learn more at www.poolstaindrop.com.



Power Defender Single Speed and Variable Speed Pumps

Waterway's Power Defender pumps are the best choice for your pool needs, lining up with both Super Pump[®] and IntelliFlo[®] plumbing. These pumps are high performance and efficient single speed and

variable speed options that provide optimal energy savings. They are D.O.E. and C.E.C. compliant and utilize silicon carbide Viton shaft seals which provide for superior wear and chemical resistance. These American made pumps utilize state-of-the-art energy saving technology, while providing quiet, quality filtration for your pool. Waterway's Power Defender pumps boast maximum efficiency at a tremendous value.



Hayward XE Series Pumps: The Absolute Best and Least Expensive Drop-In Replacement for Any Single-Speed Pump!

If you are looking to provide pool owners with an upgrade from their existing singlespeed pump, look no further than Hayward's XE Series pump line-up. XE Series includes seven unique models with varying levels of THP across three of Hayward's best-selling pump families: TriStar, Super Pump and MaxFlo.

Not only do XE Series pumps benefit from the cutting-edge technology of variablespeed drives, but they also include added improvements and innovations to reduce their cost without reducing their performance. XE Series pumps exceed all DOE efficiency benchmarks, and deliver energy savings for pool owners.

What's in it for you? XE Series pumps are an easy universal drop-in replacement for over 80 competitive pump models, making XE an easy upgrade choice. And with simple set-it and forget-it one-button programming, dual-voltage capability, included unions & riser base for easier port alignment, and relay compatibility with pool automation...you can be in and out of the customer's pad quickly...saving you valuable time!

And speaking of savings, be sure to visit <u>www.promotions.hayward.com</u> to learn how YOU can be rewarded when you upgrade your customers to Hayward.







TRAINING VIRTUAL LEARNING

FREE self-paced training modules

with optional testing & certification

Visit: www.ncprotraining.com to register today!

0:01 💻

+>) ☆ [

Chapter Information and Meetings

REGION 1 Northern California David Hawes, Director 925-828-7665 | david@hhpools.com

Capital Valley (Sacramento) First Wednesday, 7:00 p.m. VFW 8990 Kruithof Way, Fair Oaks President: Jason Hilton, 916-224-3113

Delta (Stockton) Third Wednesday, 6:00 p.m. The Elks Lodge 19071 N. Lower Sacramento Rd. Woodbridge President: <u>Rick Plath</u>, 209-456-1605

East Bay Third Tuesday, 6:00 p.m. Pleasant Hill Community Center 320 Civic Drive Pleasant Hill President: <u>Katrina Pedersen</u>, 925-289-9231

East Contra Costa Fourth Tuesday, 6:00 p.m. La Fuente Mexican Restaurant 642 1st Street, Brentwood President: <u>Kirk Olsen</u>

El Dorado Second Thursday, 6:30 p.m. Shingle Springs Community Center 4440 S. Shingle Road, Shingle Springs President: <u>Shawn Panico</u>, 916-201-6245

Elk Grove Second Wednesday, 7:00 p.m. Logan's Roadhouse 9105 W. Stockton Blvd., Elk Grove President: <u>Deon Nesson</u>, 916-870-7630

Gold Country First Monday, 6:00 p.m. 2515 Grass Valley Hwy., Auburn President: Alex Tobiasz, 916-759-8028

Modesto Central Valley Third Tuesday, 6:00 p.m. Mi Casa 624 N. Golden State Boulevard Turlock, CA 95380 President: Albert Camarillo, 209-628-2717

Sacramento City Fourth Wednesday, 7:00 p.m. Plaza Hofbrau 2500 Watt Avenue, Sacramento President: <u>Derin Schroeder</u>, 916-367-9934

Tracy Fourth Thursday, 6:00 p.m. Perko's Cafe 1321 W. 11th Street, Tracy President: <u>Beau Hoff</u>

West Placer First Thursday, 5:30 p.m. Strikes Bowling Alley 5681 Lonetree Blvd., Rocklin President: <u>Bryan Soto</u>, 916-258-5114

REGION 2 Central California Beau Braisher, Director 661-332-4952 | braisherpools@gmail.com

Bakersfield First Tuesday of Feb., May, Aug., Nov., Dec. at 5:30 p.m. PEP (Subject to change) 12556 Jomani Dr. # C, Bakersfield President: <u>Sandra Flores</u>, 661-319-9341

Central Coast Second Wednesday, 6:00 p.m. Nino's Grill, Templeton President: <u>Matt Mazzo</u>, 805-614-3114

Conejo Second Wednesday, 7:30 p.m. Alpha Water Systems 725 Cochran Street #A, Simi Valley President: <u>Dennis Van Sloten</u>, 805-813-6154

Conejo Valley Second Wednesday, 6:30 p.m. Superior Pool Products 1200 Lawrence Drive #400. Newbury Park President: Steven Polovina, 661-236-6095

Diamond Bar First Thursday, 7:00 p.m. PEP 563 W. Terrace Drive, San Dimas President: <u>Robert L. Betts</u>, 626-757-6707

Foothill Third Thursday, 7:00 p.m. American Legion Hall (Downstairs) 4011 La Crescenta Avenue, Glendale President: Jay Laughrey, 818-957-5298

San Fernando Valley Third Wednesday, 7:00 p.m. Winnetka Bowl 20122 Vanowen Street, Winnetka President: Ivan Vance, 818-376-8541

San Fernando Valley Metro First Tuesday, 7:00 p.m. (Dark January & July) Winnetka Bowl 20122 Vanowen Street, Winnetka President: <u>Bob Sickels</u>, 818-481-2167

San Gabriel Valley Second Thursday, 7:00 p.m. PEP 1862 Business Center Drive, Duarte President: Ron Hopwood, 626-806-4670

Santa Clarita Valley First Thursday, 7:00 p.m. Vincenzo's Pizza 24504 1/2 Lyons Avenue, Newhall President: <u>Glen Batista</u>

REGION 4 South L.A. County, California Rick Morris, Director 310-755-5279 | rick-morris@sbcglobal.net

Central Los Angeles Second Monday, 6:30 p.m. Han Woo Ri Presbyterian Church 1932 S. 10th Ave, Los Angeles President: <u>Fred Choi</u>, 213-598-0078

East Long Beach Second Tuesday, 6:30 p.m. Ecco's Pizza 2123 N Bellflower Blvd., Long Beach President: James Burkhalter, 562-305-6929

South Bay Second Wednesday, 7:00 p.m. Shakey's Pizza Parlor 3615 Pacific Coast Hwy. Torrance, CA President: Rick Morris, 310-755-5279

West Side Second Tuesday, 6:30 p.m. American Legion Hall 5309 S. Sepulveda, Culver City President: <u>Richard Okamoto</u>, 310-927-2411

Whittier First Wednesday, 7:00 p.m. Location TBD President: <u>Martin Madrid</u>, 909-374-7533

REGION 5 Orange County, California Michael Denham, Director 714-891-6180 | denhampools@gmail.com

Anaheim Third Wednesday, 6:30 p.m. Roundtable Pizza 12829 Harbor Blvd., Garden Grove President: <u>Ca</u> Pratt, 949-230-7462

Central Orange County Last Tuesday, 7:00 p.m. Chapter meets virtually via zoom President: Jeff Steinker, 949-292-4026

Dana Point Second Tuesday, 6:00 p.m. Coco's Restaurant Crown Valley at I-5, Dana Point President: <u>Mike Boucher</u>, 949-456-0663

Mission Viejo 1st Tuesday of every month, 6:00 pm Laguna Hills, CA 92653 President: Chris Dodds, 9/(9-683-6076 President: David Hartson, 714-306-4864

REGION 6 Inland Empire, California Scott Peterson, Director 951-255-4175 | ipssascott@yahoo.com

Corona Second Tuesday, 7:00 p.m. Marie Callenders 160 E. Rincon St (at Main St), Corona President: <u>Ernie Machado</u>, 951-264-7464

Hemet Third Thursday (Bi-monthly), Dinner 5:30 p.m. - 6:00pm; Meeting 6:00 p.m. - 7:15 p.m. Laurel Park Clubhouse 761 Sumac St., Hemet President: <u>Kenneth Campbell</u>, 951-733-4330

Menifee Valley First Wednesday of odd months, 6:00 p.m. My Buddies Pizza 2503 E. Lakeshore Drive #A Lake, Elsinore President: <u>Renee Marier</u>, 951-285-9672

Ontario/Rancho Cucamonga Second Tuesday, 7:00 p.m. Location varies. Please contact chapter president for more info. President: <u>Ron Goodwin</u>, 909-989-0406

Palm Desert Third Thursday, 6:30 p.m. Sloan's, 81539 US Hwy 111, Indio President: <u>Matt Kauber</u>, 760-702-0160

Palm Springs First Wednesday, 5:30 p.m. Superior 5700 Indian Springs Rd,. Palm Springs President: Jim Elliott, 760-413-0463

Redlands Second Tuesday, 6:00 p.m. Hickory Ranch 32971 Yucaipa Boulevard, Yucaipa President: Bill Brooks, 909-553-5780

Riverside First Tuesday, 6:00 p.m. Romano's Italian Restaurant Canyon Crest 5225 Canyon Crest Drive, Ste. 58 Riverside, CA President: <u>Scott Zahn</u> 951-966-0592

Temecula/Murrietta Third Wednesday Dinner at 5:30 p.m. & Meeting at 6:30 p.m. Richie's Diner 40651 Murrieta Hot Springs Rd. Murrieta, CA President: Cort Williams, 951-775-2678

REGION 7 San Diego County, California waterwatcher.org Michael Harris, Director 619-395-6700 mike@barrowpoolservice.com

Escondido Third Wednesday, 6:30 p.m. Call for location President: <u>Bruce Smith</u>, 760-741-3960

North County Coastal Third Tuesday, 6:00 p.m. Five Suits Brewing 2575 Pioneer Ave., Unit 104 Vista, CA 92081 President: Aden Dunne, 760-801-5526

Rancho Del Mar Quarterly on the 3rd Monday of February, May, August and November at 5:30pm Filippi's Pizza Grotto 9969 Mira Mesa Blvd San Diego, CA 92131 President: <u>Ed Finney</u>, 858-750-8842

San Diego Third Wednesday, 7:00 p.m. Admiral Baker Clubhouse 2400 Admiral Baker Road, San Diego President: Ken Dirkee, 858-761-2283 Superior Pool Products 7330 S. Atwood, Mesa, AZ President: Jerry Handley, 480-440-2888

Tucson Third Wednesday, 6:00 p.m. Social & 6:30 p.m. Call to Order No meetings in August & December Horizon Pool & Spa Parts 3120 East Medina Rd., Tuscon, AZ President: <u>Robert Lewis</u>, 520-349-1111

West Valley Third Wednesday, 6:00 p.m. Cloud Supply 1100 N. Eliseo Felix Way, Avondale, AZ President: David Nielsen, 623-850-2924

Western Las Vegas First Monday, 6:30 p.m. Vietnam Vets Hall 6424 W. Cheyenne, Las Vegas, NV President: <u>Stephen Cross</u>, 702-375-3725

REGION 9 Texas South ipssatexas.com Rick Beaubouef, Director 512-266-6592 | rick.easypools@gmail.com

Austin First Tuesday, 6:30 p.m. Red Robin 5601 Brodie Lane, Sunset Valley President: John Morgan, 512-472-5355

Clear Lake Fourth Tuesday, 7:00 p.m. Rudy's BBQ 21361 Gulf Fwy Webster President: <u>David Potts</u>, 208-887-6486

Corpus Christi First Thursday, 6:30 p.m. SCP in Corpus Christi President: J<u>eff Snyder</u>, 361-397-9444

Houston Second Tuesday, 7:00 p.m. Pappy's Café 12313 Katy Frwy., Houston President: David Queen, 281-807-5442

North Austin Second Wednesday Casa Chapala 9041 Research Blvd. #100, Austin President: Justin Pinson, 512-766-7946

North Houston Second Tuesday, 7:00 p.m. Pappy's Cafe 12313 Katy Fwy, Houston President: <u>Stephen Titone</u>, 281-773-8643

San Antonio First Monday, 6:30 p.m. Longhorn Café 17625 Blanco Road, San Antonio President: Jorge Martinez, 210-549-7665

West Houston First Tuesday, 7:00 p.m. Spring Creek Barbeque 21000 Katy Freeway, Katy, Texas President: <u>Bill Williams</u>, 832-593-6299

REGION 10 Bay Area South, California Gary Heath, Director 510-223-7537 | gary@thepooldoctors.com

Fremont Second Monday, via Zoom All Members/Guests (Jan-July) Board Officers (Aug-Dec) PIN: 823 5019 6796 P/W: BluePools1 President: Bruce Barrios, 510-750-2866

Marin and Sonoma County Third Wednesday, 7:00 p.m. Lucchesi Park Petaluma Community Center 320 N. McDowell Blvd., Petaluma President: Darrell O'Neal, 707-217-1546

Aid-Doningula

REGION 11 Florida and Georgia ipssafl.com **Todd Starner, Director** 941-915-2135 | tstarner@tampabay.rr.com

Gold Coast (Ft. Lauderdale area) Second Tuesday, 6:30 p.m. Wings Plus 9880 W. Sample Road, Coral Springs, FL President: Ana Labosky, 954-224-7733 www.ipssagoldcoast.com President: Ana Labosky

North Georgia First Monday, 7:00 p.m. Please contact chapter president for meeting location and directions. President: TBD

Osceola (Orlando/Kissimmee) Second Wednesday, 6:30 p.m. Fat Boy's Restaurant 2512 13th Street, St. Cloud, FL President: <u>Diane Fowler</u>, 407-460-6680

Port Charlotte Fourth Monday, 6:30 p.m. Buffalo Wings & Rings 1081 W. Price Blvd., North Port, FL President: <u>Raymond Kurilavicius</u>, 941-743-2010

Sarasota (Sarasota and Manatee Counties) First Tuesday, 6:30 p.m. Gecko's Grill & Pub 351 N Cattlemen Rd. North of Fruitville Rd., Sarasota, FL President: <u>Marvin McMahan</u>, 941-356-7751

Treasure Coast Fourth Tuesday, 7:00 p.m. Duffy's Sports Bar 6431 SE Federal Hwy Stuart, FL President: Paulette Hester, 772-485-5489

REGION 12 Texas North ipssatexas.com Casey Gardener, Director 469-835-5674 service@noworriespoolcare.com

Dallas Fourth Tuesday, 5:30 p.m. Senor Chachote Cantina & Grill 7602 N Jupiter Rd, Garland President: <u>Travis Coleman</u>, 214-799-7739

Fort Worth Third Tuesday, 6:30 p.m. La Playa Maya Restaurant 1540 N Main Street, Fort Worth President: Tina Carmona, 817-991-0555

Mid-Cities DFW First Monday, 6:30 p.m. Sports Garden DFW 1850 E. Belt Line Rd, Coppell President: <u>Stephanie Gardner</u>, 469-835-5674

Rockwall Second Thursday of each month Dinner 5:30 p.m.; Meeting 6:30 p.m. Shenaniganz 1290 E. Interstate 30, Rockwall President: <u>Elias Duran</u>, 512-529-1153

Tarrant County First Tuesday, 7:00 p.m. El Chico's Cafe 7621 Baker Blvd., Richland Hills President: <u>Dustin Gardner</u>, 817-366-8927

Waxahachie Second Wednesday, 7:00 a.m. Denny's 408 Westchase Drive, Grand Prairie President: <u>Bryan Courville</u>, 817-308-9874

President: Michael Flanagan, 805-444-7960

Fresno

Fourth Tuesday, 7:00 p.m. Roundtable Pizza First & Bullard, Fresno President: Larry Kirkorian, 559-681-4467

Santa Barbara

Second Monday, 6:30 p.m. Rusty's Pizza Parlor 232 W. Carrillo (downtown), Santa Barbara President: Joe Burich, 805-451-1963

Ventura

Third Tuesday, 7:00 p.m. Poinsettia Pavilion 3451 Foothill Rd., Ventura President: James Eubanks, 805-889-5977

Visalia

Third Wednesday, 6:00 p.m. Amigo's Cantina 5113 W. Walnut Avenue, Visalia President: John Cossey, Jr., 559-380-8886

REGION 3 Northern L.A. County, California Eric Nielson, Director 818-710-1628 | willowcreekpools@gmail.com

Antelope

Second Monday, 6:00 p.m. SCP Antelope Valley 4514 Runway Drive, Lancaster resident. <u>Chris Douds</u>, 545-005-0070

Orange Coast Last Monday, 5:00pm Roundtable Pizza on Adams and Beach President: <u>Rob Mangus</u>, 714-318-1254

Orange County Pool Professionals

Last Monday, 6:00 p.m. Claim Jumper (Banquet Room) 18050 Brookhurst St., Fountain Valley President: Jim Romanowski, 714-404-2550

Southwest

First Wednesday, 6:00 p.m. ABC Pools 10560 Los Alamitos Boulevard, Los Alamitos President: <u>Brian Bembry</u>, 714-995-8211

Surf City

Third Tuesday, 6:30 p.m. Superior Pool Products 10865 Kalama River, Fountain Valley President: <u>Frank Malavar</u>, 714-960-3558

Tustin/Irvine

Second Tuesday, 6:00 p.m. PSOC Waterline Technologies 220 N. Santiago Street, Santa Ana President: Rich Foley, 714-974-1514

Yorba Linda First Wednesday, 7:00 p.m. Round Table Pizza 18518 Yorba Linda Blvd, Yorba Linda www.ipssasandiego.com

San Diego East County Third Tuesday, 6:00 p.m. Superior Pool Products 1973 Friendship Drive, El Cajon President: <u>Marc Impastato</u> 619-270-6617

San Diego Metro Fourth Thursday, 6:00 p.m. Sammy's Wood Fired Pizza 8555 Fletcher Pkwy, La Mesa President: <u>Bert Vexland</u>, 619-445-7887

REGION 8 Arizona and Nevada Linda Cross, Director 702-524-8453 | ipssalindacross@gmail.com

East Valley (Phoenix) Third Thursday, 6:00 p.m. MST Pool & Electrical Products (PEP) Chandler 2900 S Gilbert Rd. Ste. 1 Chandler, AZ 85286 President: <u>Marc Cannon</u>, 602-432-3371

North Phoenix Third Tuesday, 6:00 p.m. SCP 18201 N. 25th Avenue, Phoenix, AZ President: <u>Stillman Brown</u>, 623-229-3494

Southeast Valley Second Thursday, 5:30 p.m. Last Tuesday, 7:00 p.m. Superior Pool Products 2692 Middlefield Road, Redwood City President: <u>Thurlough Cunningham</u> 650-868-9310

Monterey Coast Fourth Wednesday, 7:00 p.m. 85 Neilson Street, Ste.201, Watsonville President: Jim Huxtable, 831-246-1057

Santa Clara Valley Third Thursday, 6:00 p.m. Feb, Apr, Jun, Aug, Oct, Dec Roundtable Pizza 1400 W. Campbell Ave, Campbell President: <u>Fred Doering</u>, 408-685-8078

Silicon Valley Every Wednesday, 5:30 p.m. Armadillo Willy's 1031 N. San Antonio Rd. Los Altos, Ca. 94022 President: David Guslani, 650-333-1351

Tri-Valley Second Thursday, 6:00 p.m. (No meetings in July and August) Dublin Bowl 6750 Regional St. Dublin President: <u>Gordon Gregory</u>, 925-992-2212

ASSOCIATION INFORMATION

Rose Smoot Executive Director Phone: 888-360-9505 x2 Fax: 888-368-0432 rose@ipssa.com; info@ipssa.com PO Box 254645 Sacramento, CA 95865

FINANCE TEAM Frank McDonald <u>Finance Dir</u>ector

frank@ipssa.com

Accounting 888-360-9505 x1 accounting@ipssa.com

MEMBERSHIP

Alison Thompson Membership Assistant 888-360-9505 x1 memberservices@ipssa.com

INSURANCE BILLING

Phone: 844-574-1134 Fax: 888-811-4502 insurance@cramercpa.com PO Box 2934 Rocklin, CA 95677

Associate Members

TITANIUM PARTNERS



Arrow Insurance Service/HUB International IPSSA Insurance | Arrow Insurance Service

Ray Arouesty: ray.arouesty@hubinternational.com

800-833-3433 IPSSA members are eligible to participate in the best insurance program available in the swimming pool service industry. The insurance program is administered by Arrow Insurance/ HUB International, one of the country's largest insurance brokers and IPSSA's endorsed insurance provider for over 30 years. The group insurance program offers IPSSA members coverage unavailable elsewhere, including Commercial General Liability Insurance, Life Insurance, Accident/Medical Coverage, Workmanship Coverage, Remodeling Coverage, Janitorial Coverage, Continuation Coverage, Business Loss Income, Group Rating



HASA, Inc. 425-343-9595 Terry Arko, Product Training Manager: terryarko@hasapool.com

HASA, Inc. is a leading producer and distributor of high-quality water treatment solutions. Their products are used to sanitize and maintain recreational swimming pools and spas; water tanks and containment vessels; municipal drinking water; and other commercial and industrial water systems. Founded in 1964, the company is recognized industry wide as the premier source for sodium hypochlorite sanitization and shock solutions.

SOLAR **POOL**SUPPLY

Solar Pool Supply

solarpoolsupply.com 619-312-4822 Matt Yoder: <u>matt@solartechonline.com</u> Solar Pool Supply specializes in high performance solar pool heating products and DIY kits

PLATINUM PARTNERS

AQUASALT

AQUASALT, LLC.

aquasalt.com Susan Stevens: sstevens@aquasalt.com 866-549-POOL (7665) Salt for chlorine generators

FLUIDRA

Jandy APolaris ZZODIAC

Fluidra USA

fluidrausa.com Steve Gutai: 800-822-7933 X 3323 Zodiac, Jandy Pro Series, Polaris, Nature 2, iAquaLink, Cover Pools, CareTaker, Grand Effects and Blueriiot Products

We Build Better." Hayward Pool Products Inc.* haywardnet.com 909-594-1600 Fred Manno: fmanno@haywardnet.com John Rodriguez: jrodriguez@haywardnet.com Bob Seward: bseward@haywardnet.com Manufacturer of swimming pool equipment



dependability, and innovation in swimming pool technology. AquaStar products are designed, manufactured and assembled in the USA to assure the highest level of quality.

HERITAGE

Heritage Pool Supply heritagepoolsupplygroup.com

marketing@heritagepsg.com Heritage Pool Supply Group's vision is to grow by forming a network of the best independent distributors to provide exceptional customer service while increasing our value as a trusted growth partner to top manufacturers in the industry. Our mission is to help our family of companies achieve new heights and provide opportunities for all employees to grow, thrive, and

advance with the company for decades to come.



Industrial Test Systems

sensafe.com 800-861-9712 Mike McBride: mmcbride@sensafe.com George Bailey: gbailey@sensafe.com Manufacturer of water quality test strips and meters for the pool and spa service industry



King Technology kingtechnology.com 952-933-6118 Lynn Nord: lynn.nord@kingtechnology.com Manufacturer of water purification products using minerals and 50% less chlorine

POOLRX WORLDWIDE WATER. ENERGY. SOLUTIONS.

PoolRX Worldwide poolrx.com 949-502-5851

Fred Schweer: fred@poolrx.com Pete Ashby: pete@poolrx.com Manufacturer of algaecide

ZPOOLCORP

SCP/Superior/NPT* poolcorp.com Matt Semonza: matt.semonza@poolcorp.com 714-476-9994 The world's leading distributor of swimming pool supplies, equipment and related outdoor products

Skedit.com 385-213-1526 Danny Gomez: danny@skedit.com Paul Garfield: paul@skedit.com Built by a service company, customized for you! Skedit is an all-in-one business software built by Aaron Burningham in 2006 to run his personal business, Intermountain Pool Covers. Since then, the company has grown, improved, and is customizable for companies in the industry. Skedit is still used by the company that built it and used by hundreds more today.



waterwayplastics.com 805-981-0262 Mike Tuttobene: miket@waterwayplastics.com Good quality, good services, outstanding manufacturer of pool and spa equipment, valves, fitting and custom OEM spa parts



Haviland havilandusa.com

John Bokor: jbokor@havilandusa.com 616-322-8353

Established in 1968, Haviland Pool & Spa is a leader in the manufacturing of pool and spa water treatment products. Haviland produces eight house brands including ProTeam and SpaPure, while also private-labeling pool and spa chemicals.



LOU - powered by Evosus

360-735-9510 x1 Dan McManus, CEO: dmcmanus@evosus.com 360-244-4136

LOU is cloud business software for retail and service companies who manage inventory across multiple stock sites. The Evosus team built LOU based on 20 years of best practices from 500 pool & hot tub businesses across the U.S.



Mizu Pool Covers

getmizu.com 801-379-0329

Andy Hjorth: andy@getmizu.com Ben Weekes: ben@getmizu.com Safety and quality you can depend on. Mizu Pool Covers is the exclusive factory service and sales company for the Coverstar and Pool Cover Specialists brands in all Western States and Mexico. It is their mission to provide prompt, efficient technical support, pool cover installation training and repair techniques the most cuttingedge pool cover products on the market.



National Pool Route Sales

poolroutesales.com 877-766-5757

Charles Baird: <u>cbaird@poolroutesales.com</u> The Original Pool Route Brokers: <u>National Pool</u> Route Sales is the industry-leading business broker for pool service and repair. We help drive more profitability by giving you the resources and knowledge you need to succeed.



NC Brands L.P. ncbrands.com 203-295-2300 Jay Bertschy: jay@ncbrands.com Chemical manufacturer



Pool Covers Inc.

poolcoversinc.com 800-662-7665 Cheryl Maclennan: cmaclennan@poolcoversinc.com Claire King: cking@poolcoversinc.com Sales, service and installation of safety swimming pool covers and safety spa covers



UltraPure Water Quality, Inc.

www.waterquality.net Brian Richardson: brian@waterquality.net 877-281-7603 ext 237 UltraPure Water Quality is a manufacturer

of Ozone Generators, UV Systems and AOP Systems. Our primary objective is to provide the clearest, cleanest water with the least effort and expense possible.



Unicel Henry Cota: henry@unicelfilters.com 818-678-0400

Unicel is the Nation's leading manufacturer of Swimming pool and Spa OEM filter replacement cartridges. Unicel offers the industry's most complete line of replacement filter elements for cartridge and DE grid filter systems. Don't be fooled by imitations. Insist on Unicel! Made in the USA for over 62 years.



VacDaddy™

thevacdaddy.com alan@thevacdaddy.com 888-536-8186 Alan Palmer: 970-331-9893 The VacDaddy™ is a portable pool vacuum system that combines power and light weight to create a more convenient and faster way of cleaning pools.

ASSOCIATE MEMBERS

Alpha Water Systems, Inc.

awspoolsupply.com 562-408-6447 Sheila Shaffer: sheila.alphawater@gmail.com Proud supplier of wholesale pool supplies to the pool professional.

Aqua Creations

aquacreations.com 805-672-1695 Rich Dietz: rich@aquacreations.com Swimming pool contracting compar

Swimming pool contracting company specializing in the formulation and installation of fiberglass resurfacing

BeST Clear System A Revolutionary Water Reuse – Recycling System hastelearsystem com

bestclearsystem.com 209-629-8485

Harold Tapley: <u>htapley@bestclearsystem.com</u> The BeST Clear System is a futuristic manual or automated media pool filter cleaning method that utilizes our backwash-eco-sustainabilitytank, it is a revolutionary and propriety water ReUse system for residential swimming pools.

BHG Sales

bhgsales.com 714-982-8856 Ben Gargle: bgargle@bhgsales.com Quality Products for the Pool Industry

Blake Sales Associates* blakesales.net

800-748-5756 John Grucky: john.grucky@blakesales.net Products which we represent

CAMEREYE camereye.ai Michele Baker: 619-518-3361

Leslie's Swimming Pool Supplies

lesliespool.com 800-537-5437 commercial@lesl.com Supplier of all pool and spare

Supplier of all pool and spa equipment, parts, chemicals and maintenance items

PENTAIR

Pentair

pentair.com 800-831-7133 Steve Zorn steve.zorn@pentair.com; 760-431-8218 Pentair Aquatics Systems is the world's leading manufacturer of pumps, filters, heaters, automation, lighting, cleaners, sanitizers, water features, and maintenance products for pools and spas.

GOLD PARTNERS



AquaStar Pool Products

aquastarpoolproducts.com Todd Pieri: toddp@aquastarpoolproducts.com 877-768-2717 AquaStar is a global leader in safety,

SILVER PARTNERS



Alan Smith Pools

alansmithpools.com Alan Smith: alan@alansmithpools.com 714-628-9494 Pool Plastering and Re-Surfacing



Endless Pools

endlesspools.com 888-992-7946

fastlane@endlesspools.com

Endless Pools provides world class swim current and lazy river machines able to be easily added onto any existing in-ground or above ground pool. We offer trade pricing and in need of installers/service providers for our systems.



Purity Pool Inc.

ouritypool.com

Rich Gross/Julie Gross: julie@puritypool.com 800-257-1961 ext. 1 Purity Pool is the industry leader in professional leaf rakes and other tools for service professionals. Purity Pool focuses on making the longest-lasting and easiest to use products, prioritizing durability and efficiency over cutting corners.

ULTIMATE POOL TOOLS

Ultimate Pool Tools

ultimatepooltools.com info@ultimatepooltools.com

858-717-2815 Office 858-888-0558 Cell

Ultimate Pool Tools is a group of seasoned pool care professionals that have come together to make better pool care tools that deliver precision-crafted performance.

CamerEye[™] is the first Artificial Intelligence Smart Fence and safety ecosystem to provide faster distress detection and help save lives.

CCEI USA Inc.

ccei-pool.com

617-304-5618 Arthur Schutzberg: aschutzberg@ccei-pool.com

CCEI USA is an electrical pool equipment manufacturer, based in Inglewood, California, but with roots in the South of France. For over 37 years, we have manufactured the brightest nicheless lights on the market, connected chemical feeders, low voltage transformers, simple automation, water treatment solutions, and can be connected via Bluetooth or Wi-Fi.

Compass Minerals

compassminerals.com 913-343-2194 Tommy Allmon allmont@compassminerals.com Compass Minerals is the leading salt p

Compass Minerals is the leading salt producer in North America and the U.K. We take pride in safely delivering essential mineral products to help keep people safe, feed the world and enrich lives. Our high-quality ProSoft® Pool Salt is formulated for pool professionals and certified by the National Sanitation Foundation. ProSoft Pool Salt is designed to meet or exceed the standards

Associate Members

set by leading chlorine generator manufacturers and contains high purity, extra fine crystals that dissolve rapidly.

County Leak Services / The Pool Center

countyleakservices.com 714-632-0134 Bill Campbell: bob.campbell@countyleakservices.com Swimming pool and spa leak locating, repairs, remodel

D&D Technologies

www.us.ddtech.com 714-677-1300 info@ddtechusa.com

D&D Technologies was founded on child safety and we are committed to preventing toddler drownings worldwide. D&D Technologies is the designer and manufacturer of the MagnaLatch® magnetically triggered safety gate latch and TruClose® self-closing, polymer safety gate hinges. D&D Technologies is the recognized leader in safety and hi-performance gate hardware globally providing the broadest range of gate hardware for every application.

Discount Tires/America's Tires

tires.com

480-606-6000

Lori Thomas: Lori.thomas@discounttire.com Discount Tire Company is an independent tire and wheel retailer. Discount Tire operates in most of the lower 48 states in the United States and is the largest independent tire and wheel retailer in the world.

Freedom Solar Energy

freedomsolarenergy.net 760-806-3733 Kristal Needham: <u>kristal@freedomsolarenergy.net</u> Solar Pool Heating System Installation and Service. Solar electric, Solar hot water heating, battery integration and security installations

H2O So Clean Pool & Spa Services

h2osoclean.com 858-732-5426

Daniel Schreiber: daniel@h2osoclean.com Lead Acquisition, Customer Pre-Screening, and Marketing for Pool and Spa Service Companies throughout San Diego County

Horizon Spa & Pool Parts

business education

horizonparts.com 520-295-9750 Bruce Johnson: bruce@horizonparts.com Wholesale distributor of pool parts, spa parts,

iWallet

iwallet.com 866-376-4880 Jim Kolchin: jim@iwallet.com iWallet is the #1 processing app that's designed to accept all forms of payments in the field. The revolutionary app gives employees the freedom from hardware and ultimately gives customers different payment options.

Jack's Magic

jacksmagic.com 727-536-4500 Nadia Beane: nadia@jacksmagic.com Jack Beane: jack@jacksmagic.com Manufacturer of pool stain removal chemicals

Kent Westfall Pool Inspections

442-256-1623 Kent Westfall, Owner/Pool Inspector: kwproinspections@gmail.com

LaMotte Company

lamotte.com 800-344-3100 Rich DeMoss: rdemoss@lamotte.com Robin Myers: rmyers@lamotte.com Manufacturer of water testing products

Microglass, LLC

microglassllc.com Chris Ziglar: admin@oxiumllc.com 941-362-1010 Prolong & Protect The Life Of Plaster, Quartz, & Pebble Finishes

National Plasterers Council

nationalplastererscouncil.com 847-416-7272 mail@npconline.org

Orenda Technologies

orendatech.com Harold N. Evans: info@orendatech.com Formulation, manufacture, marketing and sales of specialty chemical water treatment products.

Piranha Pool Product piranhapoolproducts.com 951-600-1302

Jenel Resh: jr@piranhapoolproducts.com An industry leader among pool cleaning brands, Piranha's products include leaf nets, poles, and brushes which are available through hundreds of wholesale distributors around the country.

Pool and Hut Tub Alliance/California Pool and Spa Association

cpsa.phta.org 602-619-2129 Susan Kregar: skregar@phta.org

The Pool & Hot Tub Alliance protects and advances the common interests of the industry by providing education, advocacy, standards development, research, and market growth to increase our members' professionalism, knowledge and profitability.

Pool Industry Expo, Inc. (PIE SHOW)

info@poolindustryexpo.com 650-327-7743 (7PIE)

PIE has well earned its reputation over the past 34 years, with more than 130 exhibitors per show and attendance ranging as high as 5 to 6 thousand, many of the attendees and exhibitors from those shows are still showing up in Monterey for their "Education Vacation".

Pool Water Products*

poolwaterproducts.com

James Bledsoe: jbledsoe@poolwater.com Richard Holtzworth: 949-756-1666 Wholesale distributor of swimming pool and spa chemicals and accessories, equipment and parts, electrical and plumbing supplies

Regal Beloit America Inc. / Century

centuryelectricmotor.com 937-669-6287 Mandy Pressel: mandy.pressel@regalbeloit.com From the innovative leader in pool pump motors, Century® by Regal® offers a full line of high quality pool and spa replacement pump motors

Regenaqua, LLC

regenaqua.com 408-582-2888 Paul Williamson: paulw@regenaqua.com Regenaqua will revolutionize the water treatment of swimming pools and spas, particularly in arid climates where periodic draining and refill is necessary to "regenerate" water that is chemically saturated and can no longer be properly sanitized. Their patented system regenerates the water without draining even a portion of the existing water as all current reverse osmosis systems require.

Tropical Escapes Pools & Spas, LLC

tropicalescapes.net 480-789-1435 tropicalescapesaz@gmail.com Custom design swimming pool construction. Owner operated with over a century of pool building experience. Licensed, bonded and insured.

US Motors / Nidec

nidec-motor.com 262-692-2001 Jim D'Angelo: jim.d'angelo@nidec-motor.com Hank Wiseman: hank.wiseman@nidec-motor.com Nidec Motor Corporation, under the US Motors® brand, produces the most service friendly, energy efficient pool and spa replacement motors in the industry.

Water Savers Co.

Steve Holcomb and Andi Holcomb 800-543-0979 949-955-1233 Leak detection and repairs for pools and spa

or more information about our associate members, lease visit their web sites. If company representativ re available to speak at chapter meetings, their opics and geographic availability is indicated.

PoolPro

PoolPro is the official magazine of the Independent Pool & Spa Service Association

Crystal Clear Water with Less Chemicals

• Eliminates and Prevents ALL Types of Algae for up to 6 Months.

• Ideal for Salt and Chlorine Pools.





Blue/White Unit

Item #331001 7.5K - 20K gallons



Black/White Unit

Item #331066 20K - 30K gallons



#1 CHOICE OF POOL PROFESSIONALS

For more information go to poolrx.com



Certified to NSF/ANSI/CAN 50